	Leading Causes of Injury Death 2019 to 2023 ALAMANCE	
Rank	Cause	#
1	Suffocation - Unintentional; MVT - Unintentional; Firearm - Assault	5
2	Poisoning - Unintentional	2
3	Suffocation - Undetermined; Poisoning - Self-Inflicted; Other Specified/NEC - Undetermined; Other Specified/Classifiable - Assault; Firearm - Self-Inflicted; Fall - Self-Inflicted; Drowning/Submersion - Unintentional	1
4 5		
TOTAL		

Leading Causes of Injury Hospitalization 2019 to 2023 ALAMANCE					
Rank	Cause	#			
1	Poisoning - Self-Inflicted	61			
2 3	Fall - Unintentional Other Specified/Classifiable - Assault	57 41			
4 5	Fire/Burn - Unintentional MVT - Unintentional	40 37			
TOTAL		301			

	Leading Causes of Injury ED Visit 2019 to 2023 ALAMANCE	ts
Rank	Cause	#
1	Fall - Unintentional	3,328
2 3	No Mechanism or Intent Recorded Struck By/Against - Unintentional	2,200 1,527
4 5	MVT - Unintentional Unspecified - Unintentional	1,311 1,000
TOTAL		13,188



^{* &}lt;5, data suppressed. NOTE: Injury categories with the same count are listed together within the same rank position. Injury categories are not mutually exclusive in hospital discharge and ED data and do not sum to the total number of injuries. 'TOTAL' includes all injuries (top 5 and others not listed). Data limited to NC residents.

Source: NC State Center of Health Statistics, Death Certificate and Hospital Discharge Data; NC DETECT Analysis by the Epidemiology, Surveillance, and Informatics Unit

	Leading Causes of Injury Death 2019 to 2023 ALEXANDER	
Rank	Cause	#
1	MVT - Unintentional; Firearm - Assault	2
2	Unspecified - Unintentional; Suffocation - Unintentional; Firearm - Unintentional; Firearm - Self- Inflicted	1
3		
4		
5		
TOTAL	-	8

Leading Causes of Injury Hospitalization 2019 to 2023 ALEXANDER				
Rank	Cause	#		
1	MVT - Unintentional	14		
2	Unspecified - Unintentional	12		
3	Poisoning - Self-Inflicted; Motor Vehicle-Nontraffic - Unintentional; Fall - Unintentional	7		
4	Other Specified/Classifiable -	5		
5	Poisoning - Unintentional; Other Specified/Classifiable - Unintentional	3		
TOTAL	-	62		

	Leading Causes of Injury ED Visit 2019 to 2023 ALEXANDER	S
Rank	Cause	#
1	Fall - Unintentional	566
2	No Mechanism or Intent Recorded	369
3	Struck By/Against - Unintentional	285
4	Unspecified - Unintentional	246
5	MVT - Unintentional	224
TOTAL	-	2,323



^{* &}lt;5, data suppressed. NOTE: Injury categories with the same count are listed together within the same rank position. Injury categories are not mutually exclusive in hospital discharge and ED data and do not sum to the total number of injuries. 'TOTAL' includes all injuries (top 5 and others not listed). Data limited to NC residents.

Source: NC State Center of Health Statistics, Death Certificate and Hospital Discharge Data; NC DETECT Analysis by the Epidemiology, Surveillance, and Informatics Unit

Leading Causes of Injury Death 2019 to 2023 ALLEGHANY			L	eading Causes of Injury Hospitalizat 2019 to 2023 ALLEGHANY	ion		Leading Causes of Injury ED Visi 2019 to 2023 ALLEGHANY	ts
Rank	Cause Cause	#	Rank	Cause	#	Rank	Cause	#
1	Suffocation - Self-Inflicted; MVT - Unintentional; Firearm - Self- Inflicted	1	1	Poisoning - Self-Inflicted	2	1	Fall - Unintentional	427
2			2	Struck By/Against - Unintentional; Poisoning - Unintentional; Other Specified/Classifiable - Unintentional; MVT - Unintentional; Fall - Unintentional	1	2	Unspecified - Unintentional	392
3			3			3	Struck By/Against - Unintentional	265
4			4			4	Natural/Énvironmental - Unintentional	150
5			5			5	Other Specified/Classifiable - Unintentional	99
ТОТА	L	3	ТОТА	L	6	тота	L	1,627



^{* &}lt;5, data suppressed. NOTE: Injury categories with the same count are listed together within the same rank position. Injury categories are not mutually exclusive in hospital discharge and ED data and do not sum to the total number of injuries. 'TOTAL' includes all injuries (top 5 and others not listed). Data limited to NC residents.

Source: NC State Center of Health Statistics, Death Certificate and Hospital Discharge Data; NC DETECT Analysis by the Epidemiology, Surveillance, and Informatics Unit

	Leading Causes of Injury Death 2019 to 2023 ANSON	
Rank	Cause	#
1 2	MVT - Unintentional Firearm - Assault	3 2
3	Firearm - Unintentional	1
4		
5		
TOTAL		6

Leading Causes of Injury Hospitalization 2019 to 2023 ANSON			
Rank	Cause	#	
1 2	MVT - Unintentional Other Specified/Classifiable - Assault	11 6	
3	Unspecified - Unintentional; Natural/Environmental - Unintentional	4	
4	Poisoning - Unintentional; Other Specified/Classifiable - Unintentional; Motor Vehicle- Nontraffic - Unintentional; Firearm - Unintentional; Fire/Burn - Unintentional; Fall - Unintentional	2	
5	Poisoning - Self-Inflicted; Pedal Cyclist Other - Unintentional; Other Land Transport - Unintentional	1	
TOTAL	-	34	

	Leading Causes of Injury ED Visit 2019 to 2023 ANSON	S
Rank	Cause	#
1 2	No Mechanism or Intent Recorded Fall - Unintentional	816 674
3	Struck By/Against - Unintentional	345
4	MVT - Unintentional	328
5	Unspecified - Unintentional	279
TOTAL		3,305



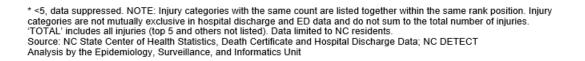
^{* &}lt;5, data suppressed. NOTE: Injury categories with the same count are listed together within the same rank position. Injury categories are not mutually exclusive in hospital discharge and ED data and do not sum to the total number of injuries. 'TOTAL' includes all injuries (top 5 and others not listed). Data limited to NC residents.

Source: NC State Center of Health Statistics, Death Certificate and Hospital Discharge Data; NC DETECT Analysis by the Epidemiology, Surveillance, and Informatics Unit

	Leading Causes of Injury Dea 2019 to 2023 ASHE	ath
Rank	Cause	#
1	MVT - Unintentional	2
2	Firearm - Self-Inflicted	1
3		
4		
5		
TOTAL		3

Leading Causes of Injury Hospitalization 2019 to 2023 ASHE			
Rank	Cause	#	
1	Unspecified - Unintentional; MVT - Unintentional	5	
2	Other Specified/Classifiable - Assault	4	
3	Poisoning - Unintentional; Poisoning - Self-Inflicted; Fall - Unintentional	3	
4	Other Specified/Classifiable - Unintentional	2	
5	Struck By/Against - Unintentional; Struck By/Against - Assault; Other Land Transport - Unintentional; Motor Vehicle-Nontraffic - Unintentional; Cut/Pierce - Unintentional	1	
TOTAL		24	

	Leading Causes of Injury ED Visit 2019 to 2023 ASHE	S
Rank	Cause	#
1	Fall - Unintentional	707
2	Struck By/Against - Unintentional	431
3	No Mechanism or Intent Recorded	313
4	Unspecified - Unintentional	200
5	Natural/Environmental - Unintentional	176
TOTAL		2,568





	Leading Causes of Injury Death 2019 to 2023 AVERY	
Rank	Cause	#
1	MVT - Unintentional	1
2		
2		
3 4 5		
TOTAL	-	1

Leading Causes of Injury Hospitalization						
	2019 to 2023					
Rank	AVERY Cause	#				
IXAIIK	Gause	"				
1	Poisoning - Unintentional; Poisoning - Self-Inflicted	2				
2	Unspecified - Unintentional; Pedal Cyclist Other - Unintentional; MVT - Unintentional; Motor Vehicle- Nontraffic - Unintentional; Fire/Burn - Unintentional; Fall - Unintentional	1				
3 4						
4 5						
TOTAL	-	10				

	Leading Causes of Injury ED Visit 2019 to 2023 AVERY	S
Rank	Cause	#
1	Fall - Unintentional	516
2	Struck By/Against - Unintentional	277
3 4 5	Unspecified - Unintentional Overexertion - Unintentional Cut/Pierce - Unintentional	186 118 110
TOTAL	-	1,676

	Leading Causes of Injury Death 2019 to 2023 BEAUFORT	
Rank	Cause	#
1 2 3	MVT - Unintentional Suffocation - Self-Inflicted Unspecified - Assault; Poisoning - Unintentional; Firearm - Self- Inflicted	3 2 1
TOTAL		8

Leading Causes of Injury Hospitalization 2019 to 2023 BEAUFORT				
Rank	Cause	#		
1 2 3	MVT - Unintentional Poisoning - Self-Inflicted Fall - Unintentional	18 13 10		
4 5 TOTAL	Poisoning - Unintentional Fire/Burn - Unintentional	9 7 75		

	Leading Causes of Injury ED Visit 2019 to 2023 BEAUFORT	S
Rank	Cause	#
1	Fall - Unintentional	1,010
2	Unspecified - Unintentional	647
3	Struck By/Against - Unintentional	502
4	MVT - Unintentional	499
5	No Mechanism or Intent Recorded	464
TOTAL		4,209



^{* &}lt;5, data suppressed. NOTE: Injury categories with the same count are listed together within the same rank position. Injury categories are not mutually exclusive in hospital discharge and ED data and do not sum to the total number of injuries. 'TOTAL' includes all injuries (top 5 and others not listed). Data limited to NC residents.

Source: NC State Center of Health Statistics, Death Certificate and Hospital Discharge Data; NC DETECT Analysis by the Epidemiology, Surveillance, and Informatics Unit

	Leading Causes of Injury Death 2019 to 2023 BERTIE		L	Leading Causes of Injury Hospitalization 2019 to 2023 BERTIE		Leading Causes of Injury ED Visits 2019 to 2023 BERTIE		5
Rank	Cause	#	Rank	Cause	#	Rank	Cause	#
1 2 3 4	MVT - Unintentional Suffocation - Unintentional; Firearm - Assault	3 1	1 2 3 4	MVT - Unintentional Poisoning - Unintentional Fire/Burn - Unintentional Struck By/Against - Unintentional; Motor Vehicle-Nontraffic -	5 4 3 2	1 2 3 4	Fall - Unintentional Unspecified - Unintentional Struck By/Against - Unintentional No Mechanism or Intent Recorded	565 388 303 274
5			5	Unintentional; Fall - Unintentional Poisoning - Self-Inflicted; Other Specified/Classifiable - Assault; Firearm - Unintentional; Firearm - Assault; Drowning/Submersion - Unintentional; Drowning/Submersion - Undetermined; Cut/Pierce - Unintentional	1	5	MVT - Unintentional	252
TOTAL	L	5	TOTAL	_	22	TOTAL	L	2,386



	Leading Causes of Injury Death 2019 to 2023 BLADEN	
Rank	Cause	#
1	Poisoning - Unintentional; Firearm -	3
2 3 4	Assault MVT - Unintentional Suffocation - Unintentional	2 1
5		
TOTAL	-	9

Leading Causes of Injury Hospitalization 2019 to 2023 BLADEN			
Rank	Cause	#	
1	Fall - Unintentional	13	
2	MVT - Unintentional	11	
3	Fire/Burn - Unintentional		
4	Poisoning - Unintentional	9	
5	Unspecified - Unintentional	6	
TOTAL		74	

	Leading Causes of Injury ED Visit 2019 to 2023 BLADEN	S
Rank	Cause	#
1	No Mechanism or Intent Recorded	1,659
2	Fall - Unintentional	358
3	MVT - Unintentional	240
4	Natural/Environmental - Unintentional	158
5	Other Specified/Classifiable - Unintentional	125
TOTAL		2,972

	Leading Causes of Injury Death 2019 to 2023 BRUNSWICK			
Rank	Cause	#		
1	Suffocation - Unintentional	3		
2	Suffocation - Self-Inflicted; MVT - Unintentional	2		
3	Other Specified/NEC - Unintentional; Firearm - Self- Inflicted; Firearm - Assault; Fall - Unintentional	1		
4				
5				
TOTAL	-	11		

Le	eading Causes of Injury Hospitalization 2019 to 2023 BRUNSWICK	on
Rank	Cause	#
1 2	Fall - Unintentional Poisoning - Self-Inflicted	30 27
3	MVT - Unintentional	26
4	Fire/Burn - Unintentional	22
5	Poisoning - Unintentional	19
TOTAL	-	180

	Leading Causes of Injury ED Visits 2019 to 2023 BRUNSWICK	S
Rank	Cause	#
1 2	No Mechanism or Intent Recorded Fall - Unintentional	4,349 639
3	MVT - Unintentional	515
4	Natural/Environmental - Unintentional	390
5	Other Specified/Classifiable - Unintentional	275
TOTAL		6,856

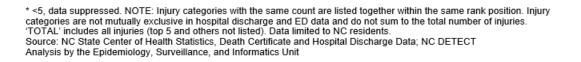


^{* &}lt;5, data suppressed. NOTE: Injury categories with the same count are listed together within the same rank position. Injury categories are not mutually exclusive in hospital discharge and ED data and do not sum to the total number of injuries. 'TOTAL' includes all injuries (top 5 and others not listed). Data limited to NC residents. Source: NC State Center of Health Statistics, Death Certificate and Hospital Discharge Data; NC DETECT Analysis by the Epidemiology, Surveillance, and Informatics Unit</p>

	Leading Causes of Injury Death 2019 to 2023 BUNCOMBE	
Rank	Cause	#
1	Suffocation - Self-Inflicted	6
2	Suffocation - Unintentional; Drowning/Submersion - Unintentional	3
3	Poisoning - Unintentional; MVT - Unintentional; Firearm - Unintentional; Firearm - Self-Inflicted	2
4	Unspecified - Assault; Poisoning - Self-Inflicted; Other Specified/NEC - Unintentional; Other Specified/Classifiable - Assault	1
5	,	
TOTAL	24	

Le	eading Causes of Injury Hospitaliza 2019 to 2023 BUNCOMBE	ition
Rank	Cause	#
1 2	Fall - Unintentional Poisoning - Self-Inflicted	86 68
3	MVT - Unintentional	53
4	Poisoning - Unintentional	38
5	Other Specified/Classifiable - Unintentional	22
TOTAL		338

	Leading Causes of Injury ED Visi 2019 to 2023 BUNCOMBE	ts
Rank	Cause	#
1 2	Fall - Unintentional Struck By/Against - Unintentional	4,527 1,690
3	MVT - Unintentional	963
4	Unspecified - Unintentional	952
5	Other Specified/Classifiable - Unintentional	798
TOTAL		12,455






	Leading Causes of Injury Death 2019 to 2023 BURKE	
Rank	Cause	#
1	Unspecified - Assault; Poisoning - Unintentional; Other Specified/Classifiable - Assault; Drowning/Submersion - Unintentional	2
2	Suffocation - Unintentional; MVT - Unintentional	1
3		
4		
5		
TOTAL		10

Le	Leading Causes of Injury Hospitalization 2019 to 2023 BURKE				
Rank	Cause	#			
1	Poisoning - Self-Inflicted	25			
2	MVT - Unintentional	23			
3	Poisoning - Unintentional; Fall - Unintentional	14			
4	Other Specified/Classifiable - Assault	12			
5	Unspecified - Unintentional	9			
TOTAL	-	104			

	Leading Causes of Injury ED Visit 2019 to 2023 BURKE	S
Rank	Cause	#
1	Fall - Unintentional	1,682
2	No Mechanism or Intent Recorded	1,512
3	Struck By/Against - Unintentional	859
4	MVT - Unintentional	595
5	Unspecified - Unintentional	560
TOTAL	-	6,842





	Leading Causes of Injury Death 2019 to 2023 CABARRUS	
Rank	Cause	#
1	MVT - Unintentional	9
2	Suffocation - Unintentional	8
3	Poisoning - Unintentional; Firearm - Assault; Fire/Burn - Unintentional; Drowning/Submersion - Unintentional	3
4	Pedestrian Other - Unintentional	2
5	Suffocation - Assault; Firearm - Self-Inflicted	1
TOTAL		33

Le	eading Causes of Injury Hospital 2019 to 2023 CABARRUS	ization
Rank	Cause	#
1 2 3	Poisoning - Self-Inflicted Fall - Unintentional MVT - Unintentional	94 57 43
4 5	Other Specified/Classifiable - Assault Poisoning - Unintentional	41 31
TOTAL	-	357

	Leading Causes of Injury ED Visit 2019 to 2023 CABARRUS	ts
Rank	Cause	#
1	Fall - Unintentional	5,397
2	No Mechanism or Intent Recorded	3,657
3	Struck By/Against - Unintentional	2,478
4	Unspecified - Unintentional	1,743
5	MVT - Unintentional	1,686
TOTAL		19,939



^{* &}lt;5, data suppressed. NOTE: Injury categories with the same count are listed together within the same rank position. Injury categories are not mutually exclusive in hospital discharge and ED data and do not sum to the total number of injuries. 'TOTAL' includes all injuries (top 5 and others not listed). Data limited to NC residents.

Source: NC State Center of Health Statistics, Death Certificate and Hospital Discharge Data; NC DETECT Analysis by the Epidemiology, Surveillance, and Informatics Unit

Leading Causes of Injury Death 2019 to 2023 CALDWELL			Leading Causes of Injury Hospitalization 2019 to 2023 CALDWELL			Leading Causes of Injury ED Visits 2019 to 2023 CALDWELL			
Rank	Cause	#	Rank	Cause	#	Rank	Cause	#	
1 2	Firearm - Self-Inflicted Poisoning - Unintentional	4 3	1 2	Poisoning - Self-Inflicted Other Specified/Classifiable - Assault	25 21	1 2	No Mechanism or Intent Recorded Fall - Unintentional	3,012 1,398	
3	Suffocation - Unintentional; Firearm - Assault; Drowning/Submersion - Unintentional	2	3	Fall - Unintentional	13	3	MVT - Unintentional	559	
4	Suffocation - Undetermined; Poisoning - Assault; Pedestrian Other - Unintentional; Other Land Transport - Unintentional	1	4	MVT - Unintentional	12	4	Struck By/Against - Unintentional	481	
5	Transport Chimionalian		5	Unspecified - Unintentional; Poisoning - Unintentional	10	5	Natural/Environmental - Unintentional	438	
TOTAL		17	TOTAL	_	112	TOTAI	-	7,473	

Leading Causes of Injury Death 2019 to 2023 CAMDEN			Leading Causes of Injury Hospitalization 2019 to 2023 CAMDEN		Leading Causes of Injury ED Visits 2019 to 2023 CAMDEN		ts	
Rank	Cause	#	Rank	Cause	#	Rank	Cause	#
1 2 3 4 5	Other Specified/Classifiable - Unintentional	1	1 2 3 4 5	Fall - Unintentional	*	1 2 3 4 5	Fall - Unintentional Struck By/Against - Unintentional Unspecified - Unintentional Overexertion - Unintentional Other Specified/Classifiable -	281 215 131 93 70
TOTA	L	1	TOTAI	_	*	TOTA	Unintentional L	1,051

^{* &}lt;5, data suppressed. NOTE: Injury categories with the same count are listed together within the same rank position. Injury categories are not mutually exclusive in hospital discharge and ED data and do not sum to the total number of injuries. 'TOTAL' includes all injuries (top 5 and others not listed). Data limited to NC residents. Source: NC State Center of Health Statistics, Death Certificate and Hospital Discharge Data; NC DETECT Analysis by the Epidemiology, Surveillance, and Informatics Unit</p>



Leading Causes of Injury Death 2019 to 2023 CARTERET				
Rank	Cause	#		
1	Other Transport - Unintentional	4		
2	Suffocation - Unintentional;	2		
	Suffocation - Self-Inflicted			
3	Unspecified - Assault; Poisoning -	1		
	Unintentional; Firearm - Self-			
	Inflicted; Fire/Burn - Unintentional;			
	Drowning/Submersion -			
	Unintentional			
4				
5				
TOTAL	TOTAL 13			

Leading Causes of Injury Hospitalization 2019 to 2023 CARTERET				
Rank	Cause	#		
1 2	Poisoning - Self-Inflicted Fall - Unintentional	15 14		
3	Unspecified - Unintentional; Fire/Burn - Unintentional	9		
4 5	Poisoning - Unintentional Other Specified/Classifiable - Assault	8 7		
TOTAL	OTAL 80			

	Leading Causes of Injury ED Visit 2019 to 2023 CARTERET	S
Rank	Cause	#
1 2	No Mechanism or Intent Recorded Fall - Unintentional	1,516 592
3	Struck By/Against - Unintentional	227
4 5	MVT - Unintentional Other Specified/Classifiable - Unintentional	166 159
TOTAL 3,30		

Leading Causes of Injury Death 2019 to 2023 CASWELL			
Rank	Cause	#	
1 2	Firearm - Assault Other Land Transport - Unintentional; Drowning/Submersion - Unintentional	2	
3 4 5			
TOTAL 4			

Leading Causes of Injury Hospitalization 2019 to 2023 CASWELL				
Rank	Cause	#		
1 2	Poisoning - Self-Inflicted MVT - Unintentional; Motor Vehicle- Nontraffic - Unintentional	7 6		
3 4 5	Fall - Unintentional Poisoning - Unintentional Other Specified/Classifiable - Unintentional; Fire/Burn - Unintentional	4 3 2		
TOTAL				

	Leading Causes of Injury ED Visits 2019 to 2023 CASWELL		
Rank	Cause	#	
1 2	Fall - Unintentional No Mechanism or Intent Recorded	196 135	
3 4 5	Unspecified - Unintentional MVT - Unintentional Struck By/Against - Unintentional	104 91 88	
TOTAL 866			



^{*&}lt;5, data suppressed. NOTE: Injury categories with the same count are listed together within the same rank position. Injury categories are not mutually exclusive in hospital discharge and ED data and do not sum to the total number of injuries. 'TOTAL' includes all injuries (top 5 and others not listed). Data limited to NC residents.

Source: NC State Center of Health Statistics, Death Certificate and Hospital Discharge Data; NC DETECT Analysis by the Epidemiology, Surveillance, and Informatics Unit

	Leading Causes of Injury Death 2019 to 2023 CATAWBA	
Rank	Cause	#
1	Firearm - Self-Inflicted	6
2		6 4
_	Poisoning - Unintentional	=
3	MVT - Unintentional; Firearm - Assault	3
4	Fire/Burn - Unintentional	2
5	Suffocation - Unintentional; Other Specified/Classifiable - Assault; Natural/Environmental - Unintentional; Fall - Unintentional	1
TOTAL	22	

Ages 0 to 17, 2019-2023					
Leading Causes of Injury Hospitalization 2019 to 2023 CATAWBA					
Rank	Cause	#			
1	Poisoning - Self-Inflicted	48			
2	Fall - Unintentional	35			
3	Other Specified/Classifiable - Assault	28			
4	Unspecified - Unintentional; MVT - Unintentional	25			
5	Poisoning - Unintentional	23			
TOTAL					

Leading Causes of Injury ED Visits 2019 to 2023 CATAWBA				
Rank	Cause	#		
1	No Mechanism or Intent Recorded	2,875		
2	Fall - Unintentional	2,837		
3	Struck By/Against - Unintentional	1,349		
4	MVT - Unintentional	1,188		
5	Unspecified - Unintentional	867		
TOTAL 12,251				

Leading Causes of Injury Death 2019 to 2023 CHATHAM			
Rank	Cause	#	
1 2 3 4	MVT - Unintentional Firearm - Self-Inflicted Suffocation - Undetermined Unspecified - Assault; Suffocation - Unintentional; Suffocation - Self- Inflicted; Other Land Transport - Unintentional	6 4 3 1	
TOTAL	-	17	

Leading Causes of Injury Hospitalization 2019 to 2023 CHATHAM				
Rank	Cause	#		
1 2 3 4	MVT - Unintentional Poisoning - Self-Inflicted Fall - Unintentional Other Specified/Classifiable - Assault	24 22 21 14		
5	Fire/Burn - Unintentional	12		
TOTAL	TOTAL 113			

	Leading Causes of Injury ED Visit 2019 to 2023 CHATHAM	S
Rank	Cause	#
1 2 3 4	No Mechanism or Intent Recorded Fall - Unintentional MVT - Unintentional Natural/Environmental - Unintentional	1,742 459 313 256
5	Other Specified/Classifiable - Unintentional	190
TOTAL		3,615



^{* &}lt;5, data suppressed. NOTE: Injury categories with the same count are listed together within the same rank position. Injury categories are not mutually exclusive in hospital discharge and ED data and do not sum to the total number of injuries. 'TOTAL' includes all injuries (top 5 and others not listed). Data limited to NC residents.

Source: NC State Center of Health Statistics, Death Certificate and Hospital Discharge Data; NC DETECT Analysis by the Epidemiology, Surveillance, and Informatics Unit

	Leading Causes of Injury Death 2019 to 2023 CHEROKEE	
Rank	Cause	#
1 2	MVT - Unintentional Other Land Transport - Undetermined; Firearm - Self- Inflicted	4 1
3		
4 5		
TOTAL	_	6

Leading Causes of Injury Hospitalization 2019 to 2023 CHEROKEE							
Rank	Cause	#					
1 2	Poisoning - Self-Inflicted No Mechanism or Intent Recorded	*					
3 4 5							
TOTAL		*					

	Leading Causes of Injury ED Visits 2019 to 2023 CHEROKEE	
Rank	Cause	#
1 2	No Mechanism or Intent Recorded Fall - Unintentional	115 111
3 4 5	MVT - Unintentional Struck By/Against - Unintentional Unspecified - Unintentional	64 57 42
TOTAL		540

	Leading Causes of Injury Death 2019 to 2023 CHOWAN	
Rank	Cause	#
1	Firearm - Unintentional; Firearm -	1
2 3		
4 5		
TOTAL	-	2

Le	Leading Causes of Injury Hospitalization 2019 to 2023 CHOWAN					
Rank	Cause	#				
1	MVT - Unintentional; Fall - Unintentional	3				
2	Unspecified - Unintentional	2				
3	Poisoning - Self-Inflicted; Other Specified/Classifiable - Unintentional; Other Specified/Classifiable - Assault; Fire/Burn - Unintentional	1				
4						
5						
TOTAL		10				

	Leading Causes of Injury ED Visits 2019 to 2023 CHOWAN	
Rank	Cause	#
1	Fall - Unintentional	404
2	Unspecified - Unintentional No Mechanism or Intent Recorded	325 218
4 5	Struck By/Against - Unintentional Natural/Environmental - Unintentional	208 130
TOTAL		1,758



^{* &}lt;5, data suppressed. NOTE: Injury categories with the same count are listed together within the same rank position. Injury categories are not mutually exclusive in hospital discharge and ED data and do not sum to the total number of injuries. 'TOTAL' includes all injuries (top 5 and others not listed). Data limited to NC residents.

Source: NC State Center of Health Statistics, Death Certificate and Hospital Discharge Data; NC DETECT Analysis by the Epidemiology, Surveillance, and Informatics Unit

	Leading Causes of Injury Death 2019 to 2023 CLAY	
Rank	Cause	#
1	MVT - Unintentional; Firearm - Assault; Drowning/Submersion -	1
2	Unintentional	
2 3		
4		
5		
TOTAL		3

Leading Causes of Injury Hospitalization 2019 to 2023 CLAY							
Rank	Cause	#					
1	Fall - Unintentional	*					
2 3 4 5							
TOTAL	-	*					

	Leading Causes of Injury ED Visits 2019 to 2023 CLAY	
Rank	Cause	#
1	Fall - Unintentional	36
2 3 4 5	No Mechanism or Intent Recorded Struck By/Against - Unintentional Unspecified - Unintentional MVT - Unintentional	29 15 14 10
TOTAL		139



^{* &}lt;5, data suppressed. NOTE: Injury categories with the same count are listed together within the same rank position. Injury categories are not mutually exclusive in hospital discharge and ED data and do not sum to the total number of injuries. 'TOTAL' includes all injuries (top 5 and others not listed). Data limited to NC residents.

Source: NC State Center of Health Statistics, Death Certificate and Hospital Discharge Data; NC DETECT Analysis by the Epidemiology, Surveillance, and Informatics Unit

Leading Causes of Injury Death 2019 to 2023 CLEVELAND			Leading Causes of Injury Hospitalization 2019 to 2023 CLEVELAND			Leading Causes of Injury ED Visits 2019 to 2023 CLEVELAND		
Rank	Cause	#	Rank	Cause	#	Rank	Cause	#
1	MVT - Unintentional	5	1	Poisoning - Self-Inflicted; MVT - Unintentional	29	1	Fall - Unintentional	3,229
2	Firearm - Assault	4	2	Poisoning - Unintentional	23	2	No Mechanism or Intent Recorded	2,341
3	Drowning/Submersion - Unintentional	2	3	Other Specified/Classifiable - Assault	16	3	Struck By/Against - Unintentional	1,781
4	Suffocation - Unintentional; Suffocation - Undetermined; Other Specified/Classifiable - Unintentional; Other Specified/Classifiable - Assault; Other Land Transport - Unintentional; Natural/Environmental - Unintentional; Firearm - Self- Inflicted	1	4	Fall - Unintentional	15	4	MVT - Unintentional	1,285
5			5	Firearm - Unintentional	9	5	Unspecified - Unintentional	1,236
TOTAL	-	18	TOTA	_	152	TOTA	L	13,643



^{* &}lt;5, data suppressed. NOTE: Injury categories with the same count are listed together within the same rank position. Injury categories are not mutually exclusive in hospital discharge and ED data and do not sum to the total number of injuries. 'TOTAL' includes all injuries (top 5 and others not listed). Data limited to NC residents. Source: NC State Center of Health Statistics, Death Certificate and Hospital Discharge Data; NC DETECT Analysis by the Epidemiology, Surveillance, and Informatics Unit</p>

	Leading Causes of Injury Death 2019 to 2023 COLUMBUS	
Rank	Cause	#
1	MVT - Unintentional; Firearm - Assault	3
2	Suffocation - Unintentional; Firearm - Self-Inflicted	1
3		
4		
5		
TOTAL		8

Le	Leading Causes of Injury Hospitalization 2019 to 2023 COLUMBUS				
Rank	Cause	#			
1	MVT - Unintentional	25			
2	Fire/Burn - Unintentional	20			
3	Unspecified - Unintentional; Other Specified/Classifiable - Assault; Fall - Unintentional	12			
4	Poisoning - Unintentional; Other Land Transport - Unintentional	6			
5	Motor Vehicle-Nontraffic - Unintentional	5			
TOTAL	_	113			

	Leading Causes of Injury ED Visits 2019 to 2023 COLUMBUS	
Rank	Cause	#
1	Fall - Unintentional	975
2	No Mechanism or Intent Recorded	719
3	MVT - Unintentional	577
4	Struck By/Against - Unintentional	438
5	Unspecified - Unintentional	404
TOTAL		4,435

Leading Causes of Injury Death 2019 to 2023 CRAVEN					
Rank	Cause	#			
1 2 3	Suffocation - Unintentional Firearm - Assault MVT - Unintentional	5 4 2			
4	Unspecified - Undetermined; Unspecified - Assault; Drowning/Submersion - Unintentional	1			
5					
TOTAL		14			

Leading Causes of Injury Hospitalization 2019 to 2023 CRAVEN					
Rank	Cause	#			
1	Poisoning - Self-Inflicted	34			
2	Fall - Unintentional	24			
3	Other Specified/Classifiable - Assault; Fire/Burn - Unintentional	23			
4	Unspecified - Unintentional	22			
5	Poisoning - Unintentional; MVT - Unintentional	18			
TOTAL		177			

	Leading Causes of Injury ED Visit 2019 to 2023 CRAVEN	S
Rank	Cause	#
1 2 3	Fall - Unintentional Struck By/Against - Unintentional Unspecified - Unintentional No Mechanism or Intent Recorded	2,414 1,467 1,131
5	MVT - Unintentional	713
TOTAL		9,324



^{*&}lt;5, data suppressed. NOTE: Injury categories with the same count are listed together within the same rank position. Injury categories are not mutually exclusive in hospital discharge and ED data and do not sum to the total number of injuries. 'TOTAL' includes all injuries (top 5 and others not listed). Data limited to NC residents.

Source: NC State Center of Health Statistics, Death Certificate and Hospital Discharge Data; NC DETECT Analysis by the Epidemiology, Surveillance, and Informatics Unit

Leading Causes of Injury Death 2019 to 2023 CUMBERLAND					
Rank	Cause	#			
1	MVT - Unintentional; Firearm - Assault	15			
2	Suffocation - Unintentional;	11			
	Drowning/Submersion - Unintentional				
3	Firearm - Self-Inflicted	10			
4	Poisoning - Unintentional	8			
5	Unspecified - Assault	7			
TOTAL		104			

Le	eading Causes of Injury Hospitalization 2019 to 2023 CUMBERLAND	on
Rank	Cause	#
1	Poisoning - Self-Inflicted	145
2	Fall - Unintentional	133
3	MVT - Unintentional	125
3	WV I - Offiliteritional	123
4	Poisoning - Unintentional	102
5	Fire/Burn - Unintentional	90
TOTAL	-	814

	Leading Causes of Injury ED Visit 2019 to 2023 CUMBERLAND	S
Rank	Cause	#
1	No Mechanism or Intent Recorded	16,698
2	Fall - Unintentional	2,826
3	Natural/Environmental - Unintentional	1,828
4	Other Specified/Classifiable - Unintentional	1,546
5	MVT - Unintentional	1,482
TOTAL		28,781

	Leading Causes of Injury Death 2019 to 2023 CURRITUCK	
Rank	Cause	#
1 2 3 4 5	MVT - Unintentional	1
TOTAL		1

Leading Causes of Injury Hospitalization 2019 to 2023 CURRITUCK					
Rank	Cause	#			
1 2 3 4 5	Struck By/Against - Undetermined	*			
TOTAL	TOTAL *				

	Leading Causes of Injury ED Visit 2019 to 2023 CURRITUCK	S
Rank	Cause	#
1 2 3 4 5	Fall - Unintentional Struck By/Against - Unintentional Unspecified - Unintentional No Mechanism or Intent Recorded Overexertion - Unintentional; Natural/Environmental - Unintentional	299 187 136 98 67
TOTAL		1,048



^{* &}lt;5, data suppressed. NOTE: Injury categories with the same count are listed together within the same rank position. Injury categories are not mutually exclusive in hospital discharge and ED data and do not sum to the total number of injuries. 'TOTAL' includes all injuries (top 5 and others not listed). Data limited to NC residents.

Source: NC State Center of Health Statistics, Death Certificate and Hospital Discharge Data; NC DETECT Analysis by the Epidemiology, Surveillance, and Informatics Unit

Leading Causes of Injury Death 2019 to 2023 DARE		Leading Causes of Injury Hospitalization 2019 to 2023 DARE		Leading Causes of Injury ED Visits 2019 to 2023 DARE				
Rank	Cause	#	Rank	Cause	#	Rank	Cause	#
1 2	Fire/Burn - Unintentional Poisoning - Unintentional; MVT - Unintentional; Firearm - Assault	3 1	1 2	Poisoning - Self-Inflicted MVT - Unintentional; Motor Vehicle- Nontraffic - Unintentional; Firearm -	3 1	1 2	Fall - Unintentional Unspecified - Unintentional	556 373
3 4 5			3 4 5	Unintentional		3 4 5	Struck By/Against - Unintentional No Mechanism or Intent Recorded MVT - Unintentional	302 266 124
тота	L	6	TOTAI	L	6	тота	L	2,129

Leading Causes of Injury Death 2019 to 2023 DAVIDSON			L	Leading Causes of Injury Hospitalization 2019 to 2023 DAVIDSON			Leading Causes of Injury ED Visits 2019 to 2023 DAVIDSON		
Rank	Cause	#	Rank	Cause	#	Rank	Cause	#	
1 2	MVT - Unintentional Suffocation - Unintentional; Poisoning - Unintentional; Firearm - Self-Inflicted; Firearm - Assault	9 4	1 2	MVT - Unintentional Other Specified/Classifiable - Assault	41 40	1 2	No Mechanism or Intent Recorded Fall - Unintentional	5,292 2,953	
3	Suffocation - Self-Inflicted; Drowning/Submersion - Unintentional	2	3	Poisoning - Self-Inflicted	39	3	MVT - Unintentional	1,339	
4	Pedestrian Other - Unintentional; Other Specified/Classifiable - Unintentional; Other Specified/Classifiable - Assault; Firearm - Unintentional	1	4	Fall - Unintentional	32	4	Unspecified - Unintentional	1,265	
5			5	Poisoning - Unintentional	25	5	Struck By/Against - Unintentional	1,132	
TOTAL	-	33	тотаі	_	227	тота	_	15,040	



^{* &}lt;5, data suppressed. NOTE: Injury categories with the same count are listed together within the same rank position. Injury categories are not mutually exclusive in hospital discharge and ED data and do not sum to the total number of injuries. 'TOTAL' includes all injuries (top 5 and others not listed). Data limited to NC residents. Source: NC State Center of Health Statistics, Death Certificate and Hospital Discharge Data; NC DETECT Analysis by the Epidemiology, Surveillance, and Informatics Unit</p>

	Leading Causes of Injury Death 2019 to 2023 DAVIE			
Rank	Cause	#		
1	Firearm - Assault	3		
2	MVT - Unintentional;	2		
	Drowning/Submersion -			
	Unintentional			
3	Suffocation - Self-Inflicted; Fire/Burn	1		
	- Unintentional			
4				
5				
TOTAL	TOTAL 9			

Le	Leading Causes of Injury Hospitalization 2019 to 2023 DAVIE					
Rank	Cause	#				
1 2	Fall - Unintentional Poisoning - Self-Inflicted	20 19				
3	Poisoning - Unintentional	11				
4	Other Specified/Classifiable -	10				
5	Motor Vehicle-Nontraffic - Unintentional	7				
TOTAL	TOTAL 78					

	Leading Causes of Injury ED Visit 2019 to 2023 DAVIE	S
Rank	Cause	#
1 2	Fall - Unintentional No Mechanism or Intent Recorded	1,091 745
3	Struck By/Against - Unintentional	548
4	Unspecified - Unintentional	471
5	MVT - Unintentional	305
TOTAL	-	4,070

	Leading Causes of Injury Death 2019 to 2023 DUPLIN	
Rank	Cause	#
1	MVT - Unintentional	6
2	Suffocation - Unintentional; Firearm -	2
	Self-Inflicted	
3	Fall - Unintentional	1
4		
5		
TOTAL		

Leading Causes of Injury Hospitalization 2019 to 2023 DUPLIN				
Rank	Cause	#		
1 2	Fall - Unintentional MVT - Unintentional	31 23		
3 4 5	Fire/Burn - Unintentional Poisoning - Unintentional Other Specified/Classifiable - Assault	20 10 8		
TOTAL	TOTAL			

	Leading Causes of Injury ED Visit 2019 to 2023 DUPLIN	S
Rank	Cause	#
1	Fall - Unintentional	1,581
2	No Mechanism or Intent Recorded	1,471
3	Unspecified - Unintentional	1,004
4	Struck By/Against - Unintentional	750
5	MVT - Unintentional	743
TOTAL		7,112



^{* &}lt;5, data suppressed. NOTE: Injury categories with the same count are listed together within the same rank position. Injury categories are not mutually exclusive in hospital discharge and ED data and do not sum to the total number of injuries. 'TOTAL' includes all injuries (top 5 and others not listed). Data limited to NC residents.

Source: NC State Center of Health Statistics, Death Certificate and Hospital Discharge Data; NC DETECT Analysis by the Epidemiology, Surveillance, and Informatics Unit

	Leading Causes of Injury Death 2019 to 2023 DURHAM	
Rank	Cause	#
1	Firearm - Assault	17
2	Suffocation - Unintentional; MVT - Unintentional	8
3	Suffocation - Self-Inflicted	5
4	Drowning/Submersion - Unintentional	4
5	Unspecified - Assault; Suffocation - Undetermined; Poisoning - Unintentional; Other Specified/NEC - Assault; Firearm - Unintentional	2
TOTAL	-	57

Leading Causes of Injury Hospitalization 2019 to 2023 DURHAM					
Rank	Cause	#			
1 2	Poisoning - Self-Inflicted Fall - Unintentional	146 91			
3 4	Fire/Burn - Unintentional MVT - Unintentional	74 65			
5	Other Specified/Classifiable - Assault	55			
TOTAL 596					

	Leading Causes of Injury ED Visit 2019 to 2023 DURHAM	s
Rank	Cause	#
1 2	No Mechanism or Intent Recorded Fall - Unintentional	9,115 1,752
3 4	MVT - Unintentional Other Specified/Classifiable - Unintentional	1,707 973
5	Natural/Environmental - Unintentional	659
TOTAL	-	16,158

	Leading Causes of Injury Death 2019 to 2023 EDGECOMBE		
Rank	Cause	#	
1	MVT - Unintentional	6	
2	Suffocation - Unintentional	3	
3	Other Land Transport -	2	
	Unintentional; Firearm - Assault		
4	Unspecified - Undetermined;	1	
	Firearm - Unintentional; Fire/Burn -		
	Unintentional; Drowning/Submersion		
	- Unintentional		
_			
5			
TOTAL			

Leading Causes of Injury Hospitalization 2019 to 2023 EDGECOMBE					
Rank	Cause	#			
1 2 3	MVT - Unintentional Fire/Burn - Unintentional Fall - Unintentional	21 14 13			
4	Poisoning - Unintentional; Other Specified/Classifiable - Assault	11			
5	Unspecified - Unintentional	9			
TOTAL	TOTAL 106				

Leading Causes of Injury ED Visits 2019 to 2023 EDGECOMBE		
Rank	Cause	#
1 2 3	No Mechanism or Intent Recorded Fall - Unintentional MVT - Unintentional	1,331 1,099 753
4	Unspecified - Unintentional	618
5 TOTAL	Struck By/Against - Unintentional	440 5,615



^{* &}lt;5, data suppressed. NOTE: Injury categories with the same count are listed together within the same rank position. Injury categories are not mutually exclusive in hospital discharge and ED data and do not sum to the total number of injuries. 'TOTAL' includes all injuries (top 5 and others not listed). Data limited to NC residents.

Source: NC State Center of Health Statistics, Death Certificate and Hospital Discharge Data; NC DETECT Analysis by the Epidemiology, Surveillance, and Informatics Unit

Leading Causes of Injury Death 2019 to 2023 FORSYTH		
Rank	Cause	#
1	Firearm - Assault	22
2	MVT - Unintentional	12
3	Suffocation - Self-Inflicted; Firearm - Self-Inflicted; Drowning/Submersion - Unintentional	4
4	Suffocation - Unintentional; Poisoning - Unintentional	3
5	Unspecified - Assault; Other Specified/Classifiable - Assault; Other Land Transport - Unintentional; Fire/Burn - Unintentional	2
TOTAL		65

Leading Causes of Injury Hospitalization 2019 to 2023 FORSYTH			
Rank	Cause	#	
1	Poisoning - Self-Inflicted	138	
2	Other Specified/Classifiable - Assault	114	
3	MVT - Unintentional	111	
4	Fall - Unintentional	97	
5	Unspecified - Unintentional	70	
TOTAL		668	

Leading Causes of Injury ED Visits 2019 to 2023 FORSYTH		
Rank	Cause	#
1 2	No Mechanism or Intent Recorded Fall - Unintentional	8,481 7,266
3	Unspecified - Unintentional	3,595
4	MVT - Unintentional	3,397
5	Struck By/Against - Unintentional	2,750
TOTAL	-	32,125



^{* &}lt;5, data suppressed. NOTE: Injury categories with the same count are listed together within the same rank position. Injury categories are not mutually exclusive in hospital discharge and ED data and do not sum to the total number of injuries. 'TOTAL' includes all injuries (top 5 and others not listed). Data limited to NC residents.

Source: NC State Center of Health Statistics, Death Certificate and Hospital Discharge Data; NC DETECT Analysis by the Epidemiology, Surveillance, and Informatics Unit

Leading Causes of Injury Death 2019 to 2023 FRANKLIN			
Rank	Cause	#	
1 2 3	MVT - Unintentional Pedestrian Other - Unintentional Suffocation - Unintentional; Suffocation - Assault; Other Specified/Classifiable - Unintentional; Drowning/Submersion - Unintentional	6 2 1	
4			
5			
TOTAL	_	12	

Leading Causes of Injury Hospitalization 2019 to 2023 FRANKLIN		
Rank	Cause	#
1 2 3	MVT - Unintentional Fall - Unintentional Fire/Burn - Unintentional	21 19 13
4	Poisoning - Self-Inflicted	12
5	Motor Vehicle-Nontraffic - Unintentional	11
TOTAL		113

Leading Causes of Injury ED Visits 2019 to 2023 FRANKLIN		
Rank	Cause	#
1 2 3	No Mechanism or Intent Recorded Fall - Unintentional MVT - Unintentional	2,573 570 476
4 5	Other Specified/Classifiable - Unintentional Natural/Environmental - Unintentional	263 240
TOTAL	-	4,985



^{* &}lt;5, data suppressed. NOTE: Injury categories with the same count are listed together within the same rank position. Injury categories are not mutually exclusive in hospital discharge and ED data and do not sum to the total number of injuries. 'TOTAL' includes all injuries (top 5 and others not listed). Data limited to NC residents. Source: NC State Center of Health Statistics, Death Certificate and Hospital Discharge Data; NC DETECT Analysis by the Epidemiology, Surveillance, and Informatics Unit</p>

Leading Causes of Injury Death 2019 to 2023 GASTON			
Rank	Cause	#	
1	Suffocation - Unintentional;	6	
	Poisoning - Unintentional		
2	Firearm - Assault	5	
3	MVT - Unintentional	4	
4	Firearm - Self-Inflicted;	3	
	Drowning/Submersion -		
	Unintentional		
5	Suffocation - Self-Inflicted;	2	
	Poisoning - Undetermined; Fall -		
	Unintentional		
TOTAL	-	37	

Leading Causes of Injury Hospitalization 2019 to 2023 GASTON			
Rank	Cause	#	
1	Poisoning - Self-Inflicted	73	
2 3 4	MVT - Unintentional Fall - Unintentional Other Specified/Classifiable - Assault	61 43 39	
5	Poisoning - Unintentional	27	
TOTAL	_	311	

Leading Causes of Injury ED Visits 2019 to 2023 GASTON		
Rank	Cause	#
1	No Mechanism or Intent Recorded	10,645
2 3 4	Fall - Unintentional MVT - Unintentional Natural/Environmental - Unintentional	2,682 2,195 1,246
5	Other Specified/Classifiable - Unintentional	1,012
TOTAL	-	21,178

Leading Causes of Injury Death 2019 to 2023 GATES		
Rank	Cause	#
1	MVT - Unintentional	3
2	Firearm Colf Inflicted	2
2	Firearm - Self-Inflicted	2
3	Firearm - Undetermined;	1
	Drowning/Submersion -	
	Unintentional	
4		
5		
TOTAL		7

Leading Causes of Injury Hospitalization 2019 to 2023 GATES		
Rank	Cause	#
1 2 3	Poisoning - Self-Inflicted; Other Land Transport - Unintentional	*
4 5		
TOTAL	-	*

	Leading Causes of Injury ED Visits 2019 to 2023 GATES	
Rank	Cause	#
1	Fall - Unintentional	99
2 3	Struck By/Against - Unintentional Unspecified - Unintentional	93 85
4 5	No Mechanism or Intent Recorded Overexertion - Unintentional	62 52
TOTAL		538



^{* &}lt;5, data suppressed. NOTE: Injury categories with the same count are listed together within the same rank position. Injury categories are not mutually exclusive in hospital discharge and ED data and do not sum to the total number of injuries. 'TOTAL' includes all injuries (top 5 and others not listed). Data limited to NC residents.

Source: NC State Center of Health Statistics, Death Certificate and Hospital Discharge Data; NC DETECT Analysis by the Epidemiology, Surveillance, and Informatics Unit

l	Leading Causes of Injury Deat GRAHAM	th
Rank	Cause	#
1 2		0
3 4		0 0
5		0
TOTAL		0

Leading Causes of Injury Hospitalization 2019 to 2023 GRAHAM							
Rank	Cause	#					
1 2 3 4 5	Fall - Unintentional Unspecified - Unintentional; Struck By/Against - Assault; Poisoning - Self-Inflicted; Other Specified/Classifiable - Unintentional; Other Specified/Classifiable - Assault; Other Land Transport - Unintentional; MVT - Unintentional	4					
TOTAL		8					

	Leading Causes of Injury ED Visit 2019 to 2023 GRAHAM	ts
Rank	Cause	#
1 2	Fall - Unintentional Unspecified - Unintentional	213 131
3 4 5	Struck By/Against - Unintentional Other Specified/Classifiable - Unintentional Overexertion - Unintentional	113 52 47
TOTAL		705

Leading Causes of Injury Death 2019 to 2023 GRANVILLE									
Rank	Cause	#							
1 2 3 4 5	MVT - Unintentional Firearm - Assault Drowning/Submersion - Unintentional	6 2 1							
TOTAL	OTAL 9								

Le	eading Causes of Injury Hospital 2019 to 2023 GRANVILLE	lization
Rank	Cause	#
1	Fall - Unintentional	30
2	MVT - Unintentional	24
3	Poisoning - Self-Inflicted	21
4	Fire/Burn - Unintentional	20
5	Unspecified - Unintentional	11
TOTAL		139

	Leading Causes of Injury ED Visit 2019 to 2023 GRANVILLE	S
Rank	Cause	#
1 2 3	No Mechanism or Intent Recorded Fall - Unintentional Struck By/Against - Unintentional	1,163 806 409
4 5	MVT - Unintentional Other Specified/Classifiable - Unintentional	405 297
TOTAL	-	4,170



^{* &}lt;5, data suppressed. NOTE: Injury categories with the same count are listed together within the same rank position. Injury categories are not mutually exclusive in hospital discharge and ED data and do not sum to the total number of injuries. 'TOTAL' includes all injuries (top 5 and others not listed). Data limited to NC residents.

Source: NC State Center of Health Statistics, Death Certificate and Hospital Discharge Data; NC DETECT Analysis by the Epidemiology, Surveillance, and Informatics Unit

	Leading Causes of Injury Death 2019 to 2023 GREENE	
Rank	Cause	#
1 2	MVT - Unintentional Pedestrian Other - Unintentional	2 1
3 4		
5		
TOTAL	-	3

Le	Leading Causes of Injury Hospitalization						
	2019 to 2023						
	GREENE						
Rank	Cause	#					
<u> </u>							
1	MVT - Unintentional	9					
2 Poisoning - Unintentional; Fall -							
	Unintentional						
3	Poisoning - Self-Inflicted	6					
4	Motor Vehicle-Nontraffic -	3					
	Unintentional						
5	Unspecified - Unintentional; Firearm	2					
	- Unintentional; Fire/Burn -						
	Unintentional						
	Offineralian						
TOTAL		40					
IOIAL	-	40					

	Leading Causes of Injury ED Visit 2019 to 2023 GREENE	s
Rank	Cause	#
1 2	No Mechanism or Intent Recorded Fall - Unintentional	333 255
3 4	MVT - Unintentional Unspecified - Unintentional	166 135
5	Struck By/Against - Unintentional	132
TOTAL		1,360



^{* &}lt;5, data suppressed. NOTE: Injury categories with the same count are listed together within the same rank position. Injury categories are not mutually exclusive in hospital discharge and ED data and do not sum to the total number of injuries. 'TOTAL' includes all injuries (top 5 and others not listed). Data limited to NC residents.

Source: NC State Center of Health Statistics, Death Certificate and Hospital Discharge Data; NC DETECT Analysis by the Epidemiology, Surveillance, and Informatics Unit

Leading Causes of Injury Death 2019 to 2023 GUILFORD			Leading Causes of Injury Hospitalization 2019 to 2023 GUILFORD			Leading Causes of Injury ED Visits 2019 to 2023 GUILFORD			
Rank	Cause	#	Rank	Cause	#	Rank	Cause	#	
1	Firearm - Assault	24	1	Poisoning - Self-Inflicted	166	1	Fall - Unintentional	12,058	
2	MVT - Unintentional	12	2	Fall - Unintentional	119	2	Struck By/Against - Unintentional	5,832	
3	Firearm - Self-Inflicted	6	3	MVT - Unintentional	118	3	MVT - Unintentional	4,374	
4	Unspecified - Assault; Suffocation - Undetermined; Suffocation - Self-Inflicted; Poisoning - Self-Inflicted; Fire/Burn - Unintentional; Drowning/Submersion - Unintentional	3	4	Other Specified/Classifiable - Assault	91	4	Unspecified - Unintentional	4,348	
5	Suffocation - Unintentional; Poisoning - Unintentional; Other Specified/Classifiable - Assault; Firearm - Unintentional	2	5	Poisoning - Unintentional	67	5	No Mechanism or Intent Recorded	3,533	
TOTAL	-	75	TOTA	L	752	TOTA	_	42,094	



^{* &}lt;5, data suppressed. NOTE: Injury categories with the same count are listed together within the same rank position. Injury categories are not mutually exclusive in hospital discharge and ED data and do not sum to the total number of injuries. 'TOTAL' includes all injuries (top 5 and others not listed). Data limited to NC residents.

Source: NC State Center of Health Statistics, Death Certificate and Hospital Discharge Data; NC DETECT Analysis by the Epidemiology, Surveillance, and Informatics Unit

Leading Causes of Injury Death 2019 to 2023 HALIFAX						
Rank	Cause	#				
1	MVT - Unintentional	7				
2 3 4	Firearm - Assault Unspecified - Unintentional; Suffocation - Unintentional; Poisoning - Unintentional; Poisoning - Undetermined; Firearm - Unintentional	5 1				
5						
TOTAL		17				

Le	eading Causes of Injury Hospitaliz 2019 to 2023 HALIFAX	ation
Rank	Cause	#
1	MVT - Unintentional; Fire/Burn - Unintentional; Fall - Unintentional	13
2	Poisoning - Unintentional	11
3	Firearm - Unintentional	5
4	Struck By/Against - Unintentional; Other Specified/Classifiable -	4
	Assault; Firearm - Assault	
5	Unspecified - Unintentional; Poisoning - Self-Inflicted; Other Specified/Classifiable - Unintentional	3
TOTAL		84

	Leading Causes of Injury ED Visit 2019 to 2023 HALIFAX	S
Rank	Cause	#
1	Fall - Unintentional	993
2 3	Unspecified - Unintentional No Mechanism or Intent Recorded	765 736
4	MVT - Unintentional	615
5	Struck By/Against - Unintentional	512
TOTAL	-	4,611

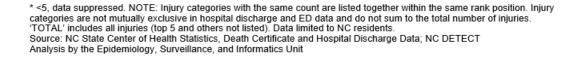


^{* &}lt;5, data suppressed. NOTE: Injury categories with the same count are listed together within the same rank position. Injury categories are not mutually exclusive in hospital discharge and ED data and do not sum to the total number of injuries. 'TOTAL' includes all injuries (top 5 and others not listed). Data limited to NC residents. Source: NC State Center of Health Statistics, Death Certificate and Hospital Discharge Data; NC DETECT Analysis by the Epidemiology, Surveillance, and Informatics Unit</p>

	Leading Causes of Injury Death 2019 to 2023 HARNETT	
Rank	Cause	#
1	MVT - Unintentional	11
•		
2	Firearm - Assault; Drowning/Submersion -	4
	Unintentional	
3	Unspecified - Assault; Cut/Pierce - Assault	2
4	Suffocation - Unintentional;	1
	Poisoning - Unintentional; Firearm -	
	Self-Inflicted; Fire/Burn -	
	Unintentional	
5		
TOTAL		27

Le	eading Causes of Injury Hospitalization 2019 to 2023 HARNETT	on
Rank	Cause	#
1 2	MVT - Unintentional Fall - Unintentional	60 48
3 4	Poisoning - Unintentional; Fire/Burn - Unintentional Poisoning - Self-Inflicted	36 26
5	Other Specified/Classifiable - Assault	19
TOTAL	-	281

	Leading Causes of Injury ED Visit 2019 to 2023 HARNETT	S
Rank	Cause	#
1 2	No Mechanism or Intent Recorded Fall - Unintentional	3,804 2,095
3	MVT - Unintentional	1,084
4	Unspecified - Unintentional	987
5	Struck By/Against - Unintentional	924
TOTAL	-	11,943





Leading Causes of Injury Death 2019 to 2023 HAYWOOD			2019 to 2023			Leading Causes of Injury ED Visits 2019 to 2023 HAYWOOD		
Rank	Cause	#	Rank	Cause	#	Rank	Cause	#
1	Firearm - Self-Inflicted	4	1	Poisoning - Self-Inflicted	15	1	Fall - Unintentional	1,447
3	MVT - Unintentional Suffocation - Self-Inflicted; Poisoning - Assault; Other Specified/Classifiable - Assault	2 1	3	Fall - Unintentional MVT - Unintentional	13 7	3	Unspecified - Unintentional Struck By/Against - Unintentional	901 566
4 5	·		4 5	Poisoning - Unintentional Struck By/Against - Unintentional; Motor Vehicle-Nontraffic - Unintentional; Cut/Pierce - Unintentional	6 2	4 5	Cut/Pierce - Unintentional Other Specified/Classifiable - Unintentional	304 273
TOTAI	L	9	ТОТА	L	44	тота	L	4,283

	Leading Causes of Injury Death 2019 to 2023 HENDERSON		L	eading Causes of Injury Hospitaliza 2019 to 2023 HENDERSON	tion		Leading Causes of Injury ED Visit 2019 to 2023 HENDERSON	ts
Rank	Cause	#	Rank	Cause	#	Rank	Cause	#
1 2	Suffocation - Unintentional Suffocation - Self-Inflicted; MVT - Unintentional; Firearm - Self- Inflicted Poisoning - Unintentional; Firearm - Unintentional; Fire/Burn -	4 3	1 2	Poisoning - Self-Inflicted Fall - Unintentional MVT - Unintentional	37 27 21	1 2	No Mechanism or Intent Recorded Fall - Unintentional Struck By/Against - Unintentional	2,011 1,618 561
4 5	Unintentional; Cut/Pierce - Assault		4 5	Poisoning - Unintentional Unspecified - Unintentional; Other Specified/Classifiable - Unintentional	10 7	4 5	MVT - Unintentional Natural/Environmental - Unintentional	489 392
TOTAI	L	17	TOTAI	L	121	TOTAI	-	6,462

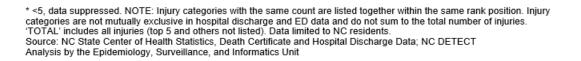
^{* &}lt;5, data suppressed. NOTE: Injury categories with the same count are listed together within the same rank position. Injury categories are not mutually exclusive in hospital discharge and ED data and do not sum to the total number of injuries. 'TOTAL' includes all injuries (top 5 and others not listed). Data limited to NC residents. Source: NC State Center of Health Statistics, Death Certificate and Hospital Discharge Data; NC DETECT Analysis by the Epidemiology, Surveillance, and Informatics Unit</p>



	Leading Causes of Injury Death 2019 to 2023 HERTFORD							
Rank	Cause	#						
1 2	MVT - Unintentional Firearm - Assault	4 3						
3	Suffocation - Unintentional; Struck By/Against - Unintentional; Other Transport - Unintentional; Other Specified/Classifiable - Assault	1						
4								
5								
TOTAL	-	11						

Le	eading Causes of Injury Hospitaliza 2019 to 2023 HERTFORD	tion
Rank	Cause	#
1	Firearm - Unintentional	6
2	MVT - Unintentional; Fall - Unintentional	5
3	Pedal Cyclist Other - Unintentional; Firearm - Assault; Cut/Pierce - Unintentional	2
4	Struck By/Against - Unintentional; Poisoning - Unintentional; Other Land Transport - Unintentional; Natural/Environmental - Unintentional	1
5		
TOTAL		26

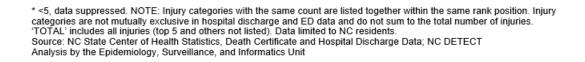
	Leading Causes of Injury ED Visit 2019 to 2023 HERTFORD	s
Rank	Cause	#
1 2	Fall - Unintentional Unspecified - Unintentional	555 475
3	MVT - Unintentional	319
4	No Mechanism or Intent Recorded	282
5	Struck By/Against - Unintentional	274
TOTAL		2,551





	Leading Causes of Injury Death 2019 to 2023 HOKE		L	Leading Causes of Injury Hospitalization Leading Causes of Injury ED Visit 2019 to 2023 HOKE Leading Causes of Injury ED Visit 2019 to 2023 HOKE			s	
Rank	Cause	#	Rank	Cause	#	Rank	Cause	#
1 2 3	MVT - Unintentional Firearm - Assault Suffocation - Unintentional; Suffocation - Self-Inflicted; Poisoning - Unintentional; Pedestrian Other - Unintentional; Other Specified/Classifiable - Assault; Firearm - Unintentional; Firearm - Self-Inflicted; Drowning/Submersion - Unintentional	5 3 1	1 2 3	Fall - Unintentional MVT - Unintentional Fire/Burn - Unintentional	25 22 18	1 2 3	No Mechanism or Intent Recorded Fall - Unintentional Natural/Environmental - Unintentional	3,790 583 377
4 5			4 5	Poisoning - Self-Inflicted Poisoning - Unintentional	16 12	4 5	MVT - Unintentional Other Specified/Classifiable - Unintentional	274 259
TOTAL	-	16	тота	L	125	тота	L	5,805

	Leading Causes of Injury Death 2019 to 2023 HYDE		Leading Causes of Injury Hospitali 2019 to 2023 HYDE	zation	Leading Causes of Injury ED Visits 2019 to 2023 HYDE		
Rank	Cause	#	Rank Cause	#	Rank Cause	#	
1 2	MVT - Unintentional	1	1 Fall - Unintentional 2 Other Land Transport - Unintentional; MVT - Unintentiona Fire/Burn - Unintentional	* *	Fall - Unintentional Struck By/Against - Unintentional	41 28	
3 4 5			3 4 5		 No Mechanism or Intent Recorded Unspecified - Unintentional MVT - Unintentional 	27 18 12	
TOTAL		1	TOTAL	5	TOTAL	170	





	Leading Causes of Injury Death 2019 to 2023 IREDELL	2019 to 2023 2019 to 2023			zation	Leading Causes of Injury ED Visits 2019 to 2023 IREDELL		
Rank	Cause	#	Rank	Cause	#	Rank	Cause	#
1 2 3 4	MVT - Unintentional Suffocation - Self-Inflicted; Firearm - Self-Inflicted Unspecified - Assault; Suffocation - Unintentional Other Land Transport - Unintentional; Drowning/Submersion - Unintentional	10 4 3 2	1 2 3 4	MVT - Unintentional Fall - Unintentional Poisoning - Self-Inflicted Other Specified/Classifiable - Assault	54 42 38 32	1 2 3 4	Fall - Unintentional Struck By/Against - Unintentional Unspecified - Unintentional No Mechanism or Intent Recorded	4,804 2,204 2,081 1,588
5	Poisoning - Self-Inflicted; Other Specified/NEC - Undetermined; Natural/Environmental - Unintentional; Firearm - Unintentional; Firearm - Assault; Fall - Unintentional; Fall - Self-Inflicted	1	5	Unspecified - Unintentional	26	5	MVT - Unintentional	1,555
TOTAL	-	35	TOTAI	_	251	ТОТА	L	16,839



^{* &}lt;5, data suppressed. NOTE: Injury categories with the same count are listed together within the same rank position. Injury categories are not mutually exclusive in hospital discharge and ED data and do not sum to the total number of injuries. 'TOTAL' includes all injuries (top 5 and others not listed). Data limited to NC residents.

Source: NC State Center of Health Statistics, Death Certificate and Hospital Discharge Data; NC DETECT Analysis by the Epidemiology, Surveillance, and Informatics Unit

	Leading Causes of Injury Death 2019 to 2023 JACKSON			Leading Causes of Injury Hospitalization 2019 to 2023 JACKSON			Leading Causes of Injury ED Visits 2019 to 2023 JACKSON		
Rank	Cause	#	Rank	Cause	#	Rank	Cause	#	
1	MVT - Unintentional; Firearm - Self- Inflicted; Firearm - Assault	1	1	Poisoning - Self-Inflicted; Fall - Unintentional	10	1	Fall - Unintentional	948	
2			2	MVT - Unintentional	8	2	Unspecified - Unintentional	629	
3			3	Unspecified - Unintentional; Other Specified/Classifiable - Unintentional	4	3	Struck By/Against - Unintentional	473	
4			4	Struck By/Against - Unintentional; Motor Vehicle-Nontraffic - Unintentional	3	4	Overexertion - Unintentional	222	
5			5	Unspecified - Self-Inflicted; Poisoning - Undetermined; Other Specified/Classifiable - Assault	2	5	Natural/Environmental - Unintentional	207	
TOTA	L	3	тотаі	L	47	TOTA	L	3,135	

	Leading Causes of Injury Death 2019 to 2023 JOHNSTON	
Rank	Cause	#
1	MVT - Unintentional	9
2	Drowning/Submersion -	6
	Unintentional	
3	Suffocation - Unintentional	5
4	Natural/Environmental -	4
	Unintentional; Firearm - Assault	
5	Firearm - Self-Inflicted	2
TOTAL	-	33

Le	Leading Causes of Injury Hospitalization 2019 to 2023				
	JOHNSTON				
Rank	Cause	#			
1	Fall - Unintentional	65			
2	MVT - Unintentional	53			
3	Fire/Burn - Unintentional	44			
4	Unspecified - Unintentional	37			
	•				
5	Poisoning - Self-Inflicted	36			
TOTAL	-	321			

	Leading Causes of Injury ED Visit 2019 to 2023 JOHNSTON	s
Rank	Cause	#
1	No Mechanism or Intent Recorded	7,676
2	Fall - Unintentional	2,191
3	MVT - Unintentional	1,717
4	Natural/Environmental -	852
	Unintentional	
5	Other Specified/Classifiable -	810
	Unintentional	
TOTAL		16,157



^{* &}lt;5, data suppressed. NOTE: Injury categories with the same count are listed together within the same rank position. Injury categories are not mutually exclusive in hospital discharge and ED data and do not sum to the total number of injuries. 'TOTAL' includes all injuries (top 5 and others not listed). Data limited to NC residents.

Source: NC State Center of Health Statistics, Death Certificate and Hospital Discharge Data; NC DETECT Analysis by the Epidemiology, Surveillance, and Informatics Unit

	Leading Causes of Injury Death 2019 to 2023 JONES	
Rank	Cause	#
1 2	MVT - Unintentional	3
3		
4 5		
TOTAL	-	3

Leading Causes of Injury Hospitalization 2019 to 2023 JONES					
Rank	Cause	#			
1 2	Poisoning - Self-Inflicted Poisoning - Unintentional; Other Specified/Classifiable - Unintentional; MVT - Unintentional; Fall - Unintentional	3 2			
3	Struck By/Against - Unintentional; Pedestrian Other - Unintentional; Natural/Environmental - Unintentional; Fire/Burn - Unintentional; Cut/Pierce - Unintentional	1			
4 5					
TOTAL	TOTAL 14				

	Leading Causes of Injury ED Visit 2019 to 2023 JONES	S
Rank	Cause	#
1 2	Fall - Unintentional Struck By/Against - Unintentional	219 123
3	Unspecified - Unintentional	117
4 5	No Mechanism or Intent Recorded Natural/Environmental - Unintentional	68 60
TOTAL	•	876



^{* &}lt;5, data suppressed. NOTE: Injury categories with the same count are listed together within the same rank position. Injury categories are not mutually exclusive in hospital discharge and ED data and do not sum to the total number of injuries. 'TOTAL' includes all injuries (top 5 and others not listed). Data limited to NC residents.

Source: NC State Center of Health Statistics, Death Certificate and Hospital Discharge Data; NC DETECT Analysis by the Epidemiology, Surveillance, and Informatics Unit

	Leading Causes of Injury Death 2019 to 2023 LEE	
Rank	Cause	#
	MO/T Height-getion of	4
1	MVT - Unintentional	4
2	Poisoning - Unintentional	3
3	Suffocation - Unintentional; Firearm - Assault	2
4	Unspecified - Assault; Poisoning - Self-Inflicted; Firearm - Self-Inflicted; Fire/Burn - Unintentional; Drowning/Submersion - Unintentional	1
5		
TOTAL		16

Le	eading Causes of Injury Hospitaliza 2019 to 2023 LEE	ition
Rank	Cause	#
1 2 3	MVT - Unintentional Fall - Unintentional Unspecified - Unintentional Other Specified/Classifiable -	29 20 19
5	Assault Fire/Burn - Unintentional	16
TOTAL	-	123

	Leading Causes of Injury ED Visit 2019 to 2023 LEE	S
Rank	Cause	#
1 2 3 4	No Mechanism or Intent Recorded Fall - Unintentional MVT - Unintentional Other Specified/Classifiable - Unintentional	3,144 799 589 353
5	Natural/Environmental - Unintentional	291
TOTAL		6,238




^{* &}lt;5, data suppressed. NOTE: Injury categories with the same count are listed together within the same rank position. Injury categories are not mutually exclusive in hospital discharge and ED data and do not sum to the total number of injuries. 'TOTAL' includes all injuries (top 5 and others not listed). Data limited to NC residents.

Source: NC State Center of Health Statistics, Death Certificate and Hospital Discharge Data; NC DETECT Analysis by the Epidemiology, Surveillance, and Informatics Unit

	Leading Causes of Injury Death 2019 to 2023 LENOIR	
Rank	Cause	#
1	Suffocation - Unintentional	5
2	Firearm - Assault	4
3	Unspecified - Assault; Other Specified/Classifiable - Assault	2
4	Unspecified - Unintentional; MVT - Unintentional; Firearm - Unintentional; Fire/Burn - Unintentional; Drowning/Submersion - Unintentional	1
5		
TOTAL		18

Le	Leading Causes of Injury Hospitalization 2019 to 2023 LENOIR			
Rank	Cause	#		
1 2 3 4	MVT - Unintentional Fall - Unintentional Fire/Burn - Unintentional Unspecified - Unintentional	22 17 10 9		
5	Other Specified/Classifiable - Assault	8		
TOTAL	-	96		

	Leading Causes of Injury ED Visit 2019 to 2023 LENOIR	S
Rank	Cause	#
1 2 3	No Mechanism or Intent Recorded Fall - Unintentional MVT - Unintentional	2,527 1,041 730
4	Natural/Environmental - Unintentional	437
5	Struck By/Against - Unintentional	429
TOTAL		6,602





	Leading Causes of Injury Death 2019 to 2023 LINCOLN			Leading Causes of Injury Hospitalization 2019 to 2023 LINCOLN			Leading Causes of Injury ED Visits 2019 to 2023 LINCOLN		
Rank	Cause	#	Rank	Cause	#	Rank	Cause	#	
1	MVT - Unintentional; Fire/Burn - Unintentional	3	1	MVT - Unintentional	19	1	Fall - Unintentional	2,052	
2	Suffocation - Unintentional; Suffocation - Self-Inflicted; Pedestrian Other - Unintentional; Other Specified/Classifiable - Unintentional; Other Specified/Classifiable - Assault; Other Land Transport - Unintentional; Firearm - Self-Inflicted; Firearm - Assault; Drowning/Submersion - Unintentional	1	2	Poisoning - Self-Inflicted; Fall - Unintentional	15	2	No Mechanism or Intent Recorded	1,823	
3			3	Unspecified - Unintentional	12	3	Struck By/Against - Unintentional	904	
4 5			4 5	Poisoning - Unintentional	8	4 5	Unspecified - Unintentional MVT - Unintentional	615 576	
5			5	Other Specified/Classifiable - Unintentional; Other Specified/Classifiable - Assault	,	5	WVT - Offittertional	576	
TOTAL	•	15	тота	L	109	тота	L	7,958	



^{* &}lt;5, data suppressed. NOTE: Injury categories with the same count are listed together within the same rank position. Injury categories are not mutually exclusive in hospital discharge and ED data and do not sum to the total number of injuries. 'TOTAL' includes all injuries (top 5 and others not listed). Data limited to NC residents.

Source: NC State Center of Health Statistics, Death Certificate and Hospital Discharge Data; NC DETECT Analysis by the Epidemiology, Surveillance, and Informatics Unit

	Leading Causes of Injury Death 2019 to 2023 McDOWELL			Leading Causes of Injury Hospitalization 2019 to 2023 McDOWELL			Leading Causes of Injury ED Visits 2019 to 2023 McDOWELL		
Rank	Cause	#	Rank	Cause	#	Rank	Cause	#	
1	MVT - Unintentional	2	1	MVT - Unintentional; Fall - Unintentional	15	1	Fall - Unintentional	1,556	
2	Suffocation - Self-Inflicted; Poisoning - Unintentional; Pedestrian Other - Unintentional	1	2	Unspecified - Unintentional; Other Specified/Classifiable - Assault	6	2	Struck By/Against - Unintentional	643	
3			3	Poisoning - Unintentional; Poisoning - Self-Inflicted; Other Specified/Classifiable - Unintentional; Natural/Environmental - Unintentional; Motor Vehicle- Nontraffic - Unintentional	3	3	MVT - Unintentional	358	
4			4	Poisoning - Undetermined; Firearm - Unintentional	2	4	Unspecified - Unintentional	336	
5			5	Overexertion - Unintentional; No Mechanism or Intent Recorded; Machinery - Unintentional; Fire/Burn - Unintentional; Cut/Pierce - Unintentional	1	5	Cut/Pierce - Unintentional	289	
TOTA	L	5	TOTAI	L	57	TOTAI	-	4,484	



^{* &}lt;5, data suppressed. NOTE: Injury categories with the same count are listed together within the same rank position. Injury categories are not mutually exclusive in hospital discharge and ED data and do not sum to the total number of injuries. 'TOTAL' includes all injuries (top 5 and others not listed). Data limited to NC residents.

Source: NC State Center of Health Statistics, Death Certificate and Hospital Discharge Data; NC DETECT Analysis by the Epidemiology, Surveillance, and Informatics Unit

	Leading Causes of Injury Death 2019 to 2023 MACON	
Rank	Cause	#
1 2	MVT - Unintentional Suffocation - Self-Inflicted; Poisoning - Undetermined; Fire/Burn	2
3	- Unintentional	
4		
5		
TOTAL		5

Le	Leading Causes of Injury Hospitalization 2019 to 2023 MACON			
Rank	Cause	#		
1 2	Fall - Unintentional Poisoning - Self-Inflicted; MVT - Unintentional	13 10		
3	Motor Vehicle-Nontraffic - Unintentional	4		
4	Struck By/Against - Unintentional; Poisoning - Unintentional; No Mechanism or Intent Recorded	3		
5	Pedal Cyclist Other - Unintentional; Firearm - Unintentional	2		
TOTAL		46		

	Leading Causes of Injury ED Visi 2019 to 2023 MACON	ts
Rank	Cause	#
1 2	Fall - Unintentional Struck By/Against - Unintentional	1,449 703
3	Unspecified - Unintentional	397
4	Cut/Pierce - Unintentional	313
5	Overexertion - Unintentional	272
TOTAL		4,093



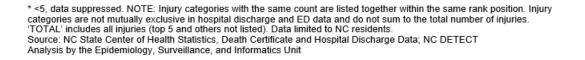
^{* &}lt;5, data suppressed. NOTE: Injury categories with the same count are listed together within the same rank position. Injury categories are not mutually exclusive in hospital discharge and ED data and do not sum to the total number of injuries. 'TOTAL' includes all injuries (top 5 and others not listed). Data limited to NC residents.

Source: NC State Center of Health Statistics, Death Certificate and Hospital Discharge Data; NC DETECT Analysis by the Epidemiology, Surveillance, and Informatics Unit

	Leading Causes of Injury Death 2019 to 2023 MADISON	
Rank	Cause	#
1 2	MVT - Unintentional; Firearm - Self- Inflicted	1
3 4		
5 TOTA L	_	2

Leading Causes of Injury Hospitalization 2019 to 2023 MADISON		
Rank	Cause	#
1	Fall - Unintentional	5
2	Poisoning - Unintentional; Poisoning - Self-Inflicted; MVT - Unintentional	4
3 4	Pedal Cyclist Other - Unintentional Unspecified - Self-Inflicted; Poisoning - Undetermined; Other Specified/Classifiable - Unintentional; Other Land Transport - Unintentional; Motor Vehicle-Nontraffic - Unintentional; Machinery - Unintentional; Fire/Burn - Unintentional	2 1
5 TOTAL	_	24

	Leading Causes of Injury ED Visi 2019 to 2023 MADISON	ts
Rank	Cause	#
1	Fall - Unintentional	393
2	Struck By/Against - Unintentional	138
3 4	MVT - Unintentional Unspecified - Unintentional	87 79
5	Cut/Pierce - Unintentional	67
TOTAL	_	1,048





	Leading Causes of Injury Death 2019 to 2023 MARTIN	
Rank	Cause	#
1 2	Unspecified - Assault Firearm - Assault	2
3		
4		
5		
TOTAL	-	3

Leading Causes of Injury Hospitalization 2019 to 2023 MARTIN			
Rank	Cause	#	
1	MVT - Unintentional	11	
2	Other Specified/Classifiable - Assault; Fire/Burn - Unintentional	5	
3	Unspecified - Unintentional; Poisoning - Self-Inflicted; Motor Vehicle-Nontraffic - Unintentional; Fall - Unintentional	4	
4	Struck By/Against - Unintentional; Other Specified/Classifiable - Unintentional; Natural/Environmental -	2	
5	Unintentional; Firearm - Assault Suffocation - Unintentional; Pedal Cyclist Other - Unintentional; Other Specified/NEC - Undetermined	1	
TOTAL	TOTAL 42		

	Leading Causes of Injury ED Visit 2019 to 2023 MARTIN	S
Rank	Cause	#
1 2	Fall - Unintentional Struck By/Against - Unintentional	575 359
3	Unspecified - Unintentional	279
4	MVT - Unintentional	247
5	No Mechanism or Intent Recorded	217
TOTAL 2,333		2,333



^{* &}lt;5, data suppressed. NOTE: Injury categories with the same count are listed together within the same rank position. Injury categories are not mutually exclusive in hospital discharge and ED data and do not sum to the total number of injuries. 'TOTAL' includes all injuries (top 5 and others not listed). Data limited to NC residents. Source: NC State Center of Health Statistics, Death Certificate and Hospital Discharge Data; NC DETECT Analysis by the Epidemiology, Surveillance, and Informatics Unit</p>

	Leading Causes of Injury Death 2019 to 2023 MECKLENBURG	
Rank	Cause	#
1 2 3 4	Firearm - Assault MVT - Unintentional Suffocation - Unintentional Poisoning - Unintentional Suffocation - Self-Inflicted;	53 29 20 15
TOTAL	Drowning/Submersion - Unintentional	189

Leading Causes of Injury Hospitalization 2019 to 2023 MECKLENBURG		
Rank	Cause	#
1 2 3 4	Poisoning - Self-Inflicted MVT - Unintentional Fall - Unintentional Other Specified/Classifiable - Assault Poisoning - Unintentional	386 266 261 203 158
TOTAL		1,725

	Leading Causes of Injury ED Visit 2019 to 2023 MECKLENBURG	ts
Rank	Cause	#
1 2 3 4 5	No Mechanism or Intent Recorded Fall - Unintentional MVT - Unintentional Struck By/Against - Unintentional Unspecified - Unintentional	25,532 16,465 9,046 6,411 5,267
TOTAL		80,699

	Leading Causes of Injury Death	
	MITCHELL	
Rank	Cause	#
4		
1 2		0 0
2 3		0
4		0
•		
5		0
L		_
TOTAL		0

Leading Causes of Injury Hospitalization 2019 to 2023 MITCHELL		
Rank	Cause	#
1 2	MVT - Unintentional Fall - Unintentional	7 4
3	Unspecified - Unintentional; Struck By/Against - Unintentional; Other Specified/Classifiable - Assault	2
4	Poisoning - Unintentional; Pedal Cyclist Other - Unintentional; Motor Vehicle-Nontraffic - Unintentional; Cut/Pierce - Unintentional	1
5		
TOTAL	-	16

Rank Cause	# 566
4 Fall Unintentional	566
	566 I
-	
	244
3 Unspecified - Unintentional	131
4 Overexertion - Unintentional	112
5 Cut/Pierce - Unintentional	105
TOTAL 1	,573



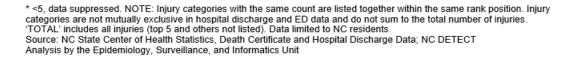
^{* &}lt;5, data suppressed. NOTE: Injury categories with the same count are listed together within the same rank position. Injury categories are not mutually exclusive in hospital discharge and ED data and do not sum to the total number of injuries. 'TOTAL' includes all injuries (top 5 and others not listed). Data limited to NC residents.

Source: NC State Center of Health Statistics, Death Certificate and Hospital Discharge Data; NC DETECT Analysis by the Epidemiology, Surveillance, and Informatics Unit

	Leading Causes of Injury Death 2019 to 2023 MONTGOMERY	
Rank	Cause	#
1	Other Specified/Classifiable - Assault; MVT - Unintentional	1
2	,	
3		
4 5		
TOTAL	-	2

Leading Causes of Injury Hospitalization 2019 to 2023 MONTGOMERY		
Rank	Cause	#
1	MVT - Unintentional	20
2	Fire/Burn - Unintentional	7
3	Fall - Unintentional	6
4	Poisoning - Self-Inflicted	5
5	Unspecified - Unintentional; Poisoning - Unintentional; Other Specified/Classifiable - Assault; Motor Vehicle-Nontraffic - Unintentional; Firearm - Unintentional	3
TOTAL	-	54

	Leading Causes of Injury ED Visit 2019 to 2023 MONTGOMERY	ss
Rank	Cause	#
1	No Mechanism or Intent Recorded	1,812
2	Fall - Unintentional	283
3	Natural/Environmental - Unintentional	219
4	MVT - Unintentional	161
5	Other Specified/Classifiable - Unintentional	114
TOTAL	-	2,851





	Leading Causes of Injury Death 2019 to 2023 MOORE	
Rank	Cause	#
1 2 3 4	MVT - Unintentional Suffocation - Undetermined Firearm - Self-Inflicted Struck By/Against - Unintentional	6 4 3 2
5	Suffocation - Unintentional; Poisoning - Unintentional; Firearm - Unintentional; Fire/Burn - Undetermined; Fall - Unintentional; Drowning/Submersion - Unintentional	1
TOTAL		21

Le	Leading Causes of Injury Hospitalization 2019 to 2023 MOORE		
Rank	Cause	#	
1 2 3 4	Fall - Unintentional MVT - Unintentional Poisoning - Self-Inflicted Other Specified/Classifiable - Assault Unspecified - Unintentional	38 27 20 18	
TOTAL	_	169	

	Leading Causes of Injury ED Visit 2019 to 2023 MOORE	s
Rank	Cause	#
1	No Mechanism or Intent Recorded	3,870
2	Fall - Unintentional	707
3	MVT - Unintentional	398
4	Natural/Environmental -	329
	Unintentional	
5	Other Specified/Classifiable -	283
	Unintentional	
TOTAL		6,146
TOTAL	•	6,146



^{* &}lt;5, data suppressed. NOTE: Injury categories with the same count are listed together within the same rank position. Injury categories are not mutually exclusive in hospital discharge and ED data and do not sum to the total number of injuries. 'TOTAL' includes all injuries (top 5 and others not listed). Data limited to NC residents. Source: NC State Center of Health Statistics, Death Certificate and Hospital Discharge Data; NC DETECT Analysis by the Epidemiology, Surveillance, and Informatics Unit</p>

	Leading Causes of Injury Death 2019 to 2023 NASH	
Rank	Cause	#
4	Linear effect Account	r
1	Unspecified - Assault	5
2	Suffocation - Unintentional; MVT - Unintentional	3
3	Natural/Environmental -	2
	Unintentional; Firearm - Self-	
	Inflicted; Firearm - Assault	
4	Suffocation - Self-Inflicted;	1
	Poisoning - Unintentional;	
	Drowning/Submersion -	
	Unintentional	
5		
TOTAL		20

Le	Leading Causes of Injury Hospitalization 2019 to 2023 NASH		
Rank	Cause	#	
1 2	Fire/Burn - Unintentional MVT - Unintentional	30 26	
3	Fall - Unintentional	25	
4	Unspecified - Unintentional	20	
5	Other Specified/Classifiable - Assault	19	
TOTAL		171	

	Leading Causes of Injury ED Visit 2019 to 2023 NASH	s
Rank	Cause	#
1 2	No Mechanism or Intent Recorded Fall - Unintentional	3,130 1,305
3	MVT - Unintentional	1,097
4	Other Specified/Classifiable - Unintentional	511
5	Natural/Environmental - Unintentional	468
TOTAL		8,291



^{* &}lt;5, data suppressed. NOTE: Injury categories with the same count are listed together within the same rank position. Injury categories are not mutually exclusive in hospital discharge and ED data and do not sum to the total number of injuries. 'TOTAL' includes all injuries (top 5 and others not listed). Data limited to NC residents.

Source: NC State Center of Health Statistics, Death Certificate and Hospital Discharge Data; NC DETECT Analysis by the Epidemiology, Surveillance, and Informatics Unit

	Leading Causes of Injury Death 2019 to 2023 NEW HANOVER	
Rank	Cause	#
1	Suffocation - Unintentional; MVT - Unintentional; Firearm - Assault	4
2	Drowning/Submersion - Unintentional	3
3	Suffocation - Self-Inflicted	2
4	Unspecified - Assault; Pedestrian Other - Unintentional; Other Specified/Classifiable - Assault; Firearm - Self-Inflicted	1
5		
TOTAL	-	21

Leading Causes of Injury Hospitalization 2019 to 2023 NEW HANOVER		
Rank	Cause	#
1	Fall - Unintentional	74
2	Poisoning - Self-Inflicted	56
3 4	MVT - Unintentional Fire/Burn - Unintentional	45 35
5	Other Specified/Classifiable - Assault	29
TOTAL		346

	Leading Causes of Injury ED Visit 2019 to 2023 NEW HANOVER	s
Rank	Cause	#
1	No Mechanism or Intent Recorded	7,812
2	Fall - Unintentional	1,329
3 4	MVT - Unintentional Natural/Environmental - Unintentional	1,170 500
5	Other Specified/Classifiable - Unintentional	496
TOTAL		12,250

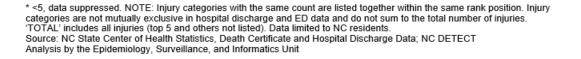


^{* &}lt;5, data suppressed. NOTE: Injury categories with the same count are listed together within the same rank position. Injury categories are not mutually exclusive in hospital discharge and ED data and do not sum to the total number of injuries. 'TOTAL' includes all injuries (top 5 and others not listed). Data limited to NC residents. Source: NC State Center of Health Statistics, Death Certificate and Hospital Discharge Data; NC DETECT Analysis by the Epidemiology, Surveillance, and Informatics Unit</p>

	Leading Causes of Injury Death 2019 to 2023 NORTHAMPTON	
Rank	Cause	#
1	Suffocation - Unintentional; Poisoning - Unintentional; Firearm - Assault	1
2	Assault	
3		
4		
5		
TOTAL		3

Leading Causes of Injury Hospitalization 2019 to 2023 NORTHAMPTON		
Rank	Cause	#
1	MVT - Unintentional	7
2	Other Specified/Classifiable - Assault	4
3	Poisoning - Self-Inflicted; Firearm - Assault; Fire/Burn - Unintentional	3
4	Poisoning - Unintentional; Motor Vehicle-Nontraffic - Unintentional	2
5	Unspecified - Unintentional; Struck By/Against - Assault; Other Specified/NEC - Undetermined; Natural/Environmental - Unintentional; Firearm - Unintentional; Fall - Unintentional	1
TOTAL	-	27

Leading Causes of Injury ED Visits 2019 to 2023 NORTHAMPTON		
Rank	Cause	#
1	Fall - Unintentional	293
2	Unspecified - Unintentional	273
3	No Mechanism or Intent Recorded; MVT - Unintentional	196
4	Struck By/Against - Unintentional	183
5	Other Specified/Classifiable - Unintentional	93
TOTAL 1,516		

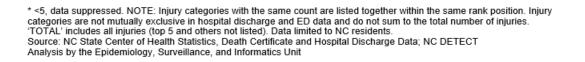




Leading Causes of Injury Death 2019 to 2023 ONSLOW		
Rank	Cause	#
	0.50	_
1	Suffocation - Unintentional	7
2	Suffocation - Self-Inflicted	6
3	Unspecified - Assault; MVT - Unintentional; Firearm - Self- Inflicted; Drowning/Submersion - Unintentional	4
4	Poisoning - Unintentional; Firearm - Assault; Fire/Burn - Unintentional	2
5	Suffocation - Assault; Poisoning - Undetermined; Natural/Environmental - Unintentional; Firearm - Legal Intervention; Cut/Pierce - Assault	1
TOTAL	-	40

Leading Causes of Injury Hospitalization 2019 to 2023 ONSLOW			
Rank	Cause	#	
1	Fall - Unintentional	71	
2	Other Specified/Classifiable - Assault	48	
3	Poisoning - Self-Inflicted	45	
4	Fire/Burn - Unintentional	40	
5	Unspecified - Unintentional	39	
TOTAL 323			

Leading Causes of Injury ED Visits 2019 to 2023 ONSLOW		
Rank	Cause	#
1 2	Fall - Unintentional No Mechanism or Intent Recorded	3,735 2,286
3	Struck By/Against - Unintentional	1,924
4	Unspecified - Unintentional	1,721
5	Natural/Environmental - Unintentional	992
TOTAL	-	14,176

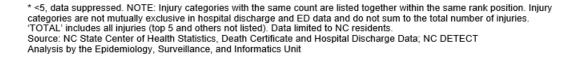




Leading Causes of Injury Death 2019 to 2023 ORANGE		
Rank	Cause	#
1	MVT - Unintentional; Firearm - Self- Inflicted; Firearm - Assault	2
2	Suffocation - Unintentional; Suffocation - Undetermined; Natural/Environmental - Unintentional; Drowning/Submersion - Unintentional	1
3		
4		
5		
TOTAL	_	10

Leading Causes of Injury Hospitalization 2019 to 2023 ORANGE			
Rank	Cause	#	
1	Poisoning - Self-Inflicted	38	
2	Fall - Unintentional	37	
3	Other Specified/Classifiable - Assault; MVT - Unintentional	30	
4	Fire/Burn - Unintentional	22	
5	Unspecified - Unintentional	16	
TOTAL		203	

	Leading Causes of Injury ED Visit 2019 to 2023 ORANGE	S
Rank	Cause	#
1	No Mechanism or Intent Recorded	3,352
2	Fall - Unintentional	1,048
3	MVT - Unintentional	504
4	Other Specified/Classifiable - Unintentional	397
5	Natural/Environmental - Unintentional	326
TOTAL	-	6,775





	Leading Causes of Injury Death 2019 to 2023 PAMLICO		L
Rank	Cause	#	Rank
1 2	MVT - Unintentional	2	1 2
3			3
4 5			4 5
ΤΟΤΑΙ	-	2	тота

Le	Leading Causes of Injury Hospitalization			
	2019 to 2023			
	PAMLICO			
Rank	Cause	#		
		·		
1	Poisoning - Unintentional	3		
2	Poisoning - Self-Inflicted; Motor	2		
1	Vehicle-Nontraffic - Unintentional;			
	Fire/Burn - Unintentional; Fall -			
	Unintentional			
3	Unspecified - Unintentional; Other	1		
	Specified/Classifiable - Assault;	•		
1	MVT - Unintentional			
4	WV I - Offintertional			
-				
5				
TOTAL	-	14		

Leading Causes of Injury ED Visits 2019 to 2023 PAMLICO		
Rank	Cause	#
1 2	Fall - Unintentional Struck By/Against - Unintentional	173 148
3	Overexertion - Unintentional	93
4 5	Unspecified - Unintentional MVT - Unintentional	81 64
TOTAL	-	805

Leading Causes of Injury Death 2019 to 2023 PASQUOTANK		
Rank	Cause	#
1	Firearm - Assault	5
2 3	MVT - Unintentional Unspecified - Assault; Natural/Environmental - Unintentional; Firearm - Self- Inflicted	4 1
4 5		
TOTAL	-	12

	2019 to 2023 PASQUOTANK	
Rank	Cause	#
1	Unspecified - Unintentional; Other Specified/Classifiable - Assault; Fall - Unintentional	1
2		
3		
4		
5		
TOTAL	-	2

Leading Causes of Injury Hospitalization

	Leading Causes of Injury ED Visits 2019 to 2023 PASQUOTANK	S
Rank	Cause	#
1	Fall - Unintentional	1,238
2 3	Struck By/Against - Unintentional Unspecified - Unintentional	965 620
4 5	Overexertion - Unintentional Other Specified/Classifiable - Unintentional	370 364
TOTAL		4,970




^{* &}lt;5, data suppressed. NOTE: Injury categories with the same count are listed together within the same rank position. Injury categories are not mutually exclusive in hospital discharge and ED data and do not sum to the total number of injuries. 'TOTAL' includes all injuries (top 5 and others not listed). Data limited to NC residents. Source: NC State Center of Health Statistics, Death Certificate and Hospital Discharge Data; NC DETECT Analysis by the Epidemiology, Surveillance, and Informatics Unit</p>

Leading Causes of Injury Death 2019 to 2023 PENDER				
Rank	Cause	#		
_	AD/T III (/ /)	_		
1	MVT - Unintentional	4		
2	Firearm - Self-Inflicted; Firearm - Assault	2		
3	Suffocation - Assault; Firearm - Unintentional; Drowning/Submersion - Unintentional	1		
4				
5				
TOTAL	TOTAL 11			

Le	eading Causes of Injury Hospitaliza 2019 to 2023 PENDER	ition
Rank	Cause	#
1 2 3	Fall - Unintentional Fire/Burn - Unintentional MVT - Unintentional	26 23 19
4 5	Poisoning - Unintentional Poisoning - Self-Inflicted	18 17
TOTAL	-	154

	Leading Causes of Injury ED Visit 2019 to 2023 PENDER	S
Rank	Cause	#
1 2	No Mechanism or Intent Recorded Fall - Unintentional	4,964 626
3	MVT - Unintentional	489
4	Natural/Environmental - Unintentional	356
5	Other Specified/Classifiable - Unintentional	254
TOTAL		7,126





	Leading Causes of Injury Death 2019 to 2023 PERQUIMANS	
Rank	Cause	#
1	Drowning/Submersion - Unintentional	2
2	MVT - Unintentional	1
3 4		
5		
TOTAL		3

Leading Causes of Injury Hospitalization 2019 to 2023 PERQUIMANS				
Rank	Cause	#		
1 2	Struck By/Against - Unintentional; Other Land Transport - Unintentional; No Mechanism or Intent Recorded; Firearm - Unintentional; Fall - Unintentional	*		
3 4				
5				
TOTAL		5		

	Leading Causes of Injury ED Visit 2019 to 2023 PERQUIMANS	S
Rank	Cause	#
1	Fall - Unintentional	340
2	Unspecified - Unintentional; Struck By/Against - Unintentional	224
3	No Mechanism or Intent Recorded	115
4	Natural/Environmental - Unintentional; MVT - Unintentional	113
5	Overexertion - Unintentional	94
TOTAL		1,439




^{* &}lt;5, data suppressed. NOTE: Injury categories with the same count are listed together within the same rank position. Injury categories are not mutually exclusive in hospital discharge and ED data and do not sum to the total number of injuries. 'TOTAL' includes all injuries (top 5 and others not listed). Data limited to NC residents. Source: NC State Center of Health Statistics, Death Certificate and Hospital Discharge Data; NC DETECT Analysis by the Epidemiology, Surveillance, and Informatics Unit</p>

	Leading Causes of Injury Death 2019 to 2023 PERSON			Leading Causes of Injury Hospitalization 2019 to 2023 PERSON			Leading Causes of Injury ED Visits 2019 to 2023 PERSON		
Rank	Cause	#	Rank	Cause	#	Rank	Cause	#	
1	MVT - Unintentional	4	1	Poisoning - Self-Inflicted; MVT - Unintentional	17	1	Fall - Unintentional	700	
2	Suffocation - Unintentional; Suffocation - Undetermined; Suffocation - Self-Inflicted; Other Specified/Classifiable - Assault; Firearm - Assault; Drowning/Submersion - Unintentional	1	2	Fire/Burn - Unintentional	14	2	No Mechanism or Intent Recorded	548	
3			3	Fall - Unintentional	12	3	Unspecified - Unintentional	497	
4			4	Poisoning - Unintentional	10	4	Struck By/Against - Unintentional	413	
5			5	Other Specified/Classifiable - Assault	6	5	MVT - Unintentional	355	
TOTAI	L	10	TOTAI	<u></u>	90	тота	<u>L</u>	3,366	

	Leading Causes of Injury Death 2019 to 2023 PITT		
Rank	Cause	#	
1	Suffocation - Unintentional	8	
2	MVT - Unintentional	7	
3	Firearm - Assault	6	
4	Firearm - Self-Inflicted	3	
5	Poisoning - Unintentional	2	
TOTAL	TOTAL		

Le	eading Causes of Injury Hospita 2019 to 2023 PITT	ilization		
Rank	Cause	#		
1	Fall - Unintentional	66		
2	Poisoning - Self-Inflicted	45		
3	MVT - Unintentional	36		
4	Poisoning - Unintentional	34		
5	Unspecified - Unintentional	33		
TOTAL 31				

	Leading Causes of Injury ED Visit 2019 to 2023 PITT	s
Rank	Cause	#
1	Fall - Unintentional	4,289
2	Unspecified - Unintentional	2,794
3	No Mechanism or Intent Recorded	2,184
4	MVT - Unintentional	2,137
5	Struck By/Against - Unintentional	2,086
TOTAL		17,444






Leading Causes of Injury Death 2019 to 2023 POLK				
Rank	Cause	#		
1	Other Land Transport - Unintentional; MVT - Unintentional; Firearm - Self-Inflicted	1		
2				
3				
4				
5				
TOTAL	-	3		

Leading Causes of Injury Hospitalization 2019 to 2023 POLK					
Rank	Cause	#			
1	Poisoning - Self-Inflicted	7			
2 3	Fall - Unintentional Poisoning - Unintentional; Pedal Cyclist Other - Unintentional; Other Specified/Classifiable - Unintentional; MVT - Unintentional; Motor Vehicle-Nontraffic - Unintentional	2			
5					
TOTAL	TOTAL 13				

Leading Causes of Injury ED Visits 2019 to 2023 POLK					
Rank	Cause	#			
1	No Mechanism or Intent Recorded	888			
2 3	Fall - Unintentional MVT - Unintentional	209 73			
4 5	Natural/Environmental - Unintentional Other Specified/Classifiable - Unintentional	63 59			
TOTAL		1,459			





Leading Causes of Injury Death 2019 to 2023 RANDOLPH				
Rank	Cause	#		
1	MVT - Unintentional	10		
2	Suffocation - Undetermined; Other Land Transport - Unintentional	4		
3	Firearm - Self-Inflicted	3		
4	Firearm - Assault; Drowning/Submersion - Unintentional	2		
5	Unspecified - Assault; Suffocation - Unintentional; Suffocation - Self-Inflicted; Poisoning - Unintentional; Pedestrian Other - Unintentional; Other Specified/Classifiable - Assault; Fire/Burn - Unintentional; Fall - Self-Inflicted	1		
TOTAL		33		

Leading Causes of Injury Hospitalization 2019 to 2023 RANDOLPH				
Rank	Cause	#		
1 2	Fall - Unintentional Poisoning - Self-Inflicted	45 32		
3 4	MVT - Unintentional Other Specified/Classifiable - Assault	25 21		
5	Unspecified - Unintentional	14		
TOTAL 198				

Leading Causes of Injury ED Visits 2019 to 2023 RANDOLPH				
Rank	Cause	#		
1	Fall - Unintentional	2,642		
2	No Mechanism or Intent Recorded	2,186		
3	Unspecified - Unintentional	1,381		
4	Struck By/Against - Unintentional	1,105		
5	MVT - Unintentional	1,094		
TOTAL 10,898				



^{* &}lt;5, data suppressed. NOTE: Injury categories with the same count are listed together within the same rank position. Injury categories are not mutually exclusive in hospital discharge and ED data and do not sum to the total number of injuries. 'TOTAL' includes all injuries (top 5 and others not listed). Data limited to NC residents.

Source: NC State Center of Health Statistics, Death Certificate and Hospital Discharge Data; NC DETECT Analysis by the Epidemiology, Surveillance, and Informatics Unit

Leading Causes of Injury Death 2019 to 2023 RICHMOND			Leading Causes of Injury Hospitalization 2019 to 2023 RICHMOND			Leading Causes of Injury ED Visits 2019 to 2023 RICHMOND		
Rank	Cause	#	Rank	Cause	#	Rank	Cause	#
1	Firearm - Assault	5	1	Other Specified/Classifiable - Assault	27	1	No Mechanism or Intent Recorded	3,975
2	Drowning/Submersion - Unintentional	3	2	MVT - Unintentional	20	2	Fall - Unintentional	595
3	Unspecified - Assault; Suffocation - Unintentional; Poisoning - Unintentional; MVT - Unintentional	2	3	Fire/Burn - Unintentional	14	3	MVT - Unintentional	417
4	Suffocation - Undetermined; Other Specified/NEC - Assault; Other Land Transport - Unintentional; Natural/Environmental - Unintentional; Firearm - Unintentional; Firearm - Undetermined; Cut/Pierce - Assault	1	4	Fall - Unintentional	11	4	Natural/Environmental - Unintentional	363
5			5	Motor Vehicle-Nontraffic - Unintentional	10	5	Other Specified/Classifiable - Unintentional	240
TOTAL	-	23	TOTAL	<u>-</u>	107	ТОТА	_	6,207




^{* &}lt;5, data suppressed. NOTE: Injury categories with the same count are listed together within the same rank position. Injury categories are not mutually exclusive in hospital discharge and ED data and do not sum to the total number of injuries. 'TOTAL' includes all injuries (top 5 and others not listed). Data limited to NC residents.

Source: NC State Center of Health Statistics, Death Certificate and Hospital Discharge Data; NC DETECT Analysis by the Epidemiology, Surveillance, and Informatics Unit

Leading Causes of Injury Death 2019 to 2023 ROBESON				
Rank	Cause	#		
1	MVT - Unintentional	24		
2	Firearm - Assault	8		
3	Suffocation - Unintentional; Poisoning - Unintentional; Drowning/Submersion - Unintentional	4		
4	Suffocation - Self-Inflicted; Firearm - Unintentional	2		
5	Unspecified - Unintentional; Suffocation - Undetermined; Poisoning - Self-Inflicted; Pedestrian Other - Unintentional; Firearm - Undetermined; Firearm - Self- Inflicted	1		
TOTAL		54		

Leading Causes of Injury Hospitalization 2019 to 2023 ROBESON				
Rank	Cause	#		
1 2 3	MVT - Unintentional Fire/Burn - Unintentional Fall - Unintentional	91 76 53		
4 5	Other Specified/Classifiable - Assault Firearm - Unintentional	39 25		
TOTAL		425		

	Leading Causes of Injury ED Visits 2019 to 2023 ROBESON				
Rank	Cause	#			
1 2 3	No Mechanism or Intent Recorded MVT - Unintentional Fall - Unintentional	10,291 1,291 1,144			
4 5	Other Specified/Classifiable - Unintentional Natural/Environmental - Unintentional	740 721			
TOTAL		15,544			





	Leading Causes of Injury Death 2019 to 2023 ROCKINGHAM		
Rank	Cause	#	Ran
1	MVT - Unintentional	3	1
2	Firearm - Self-Inflicted; Firearm - Assault	2	2
3	Unspecified - Assault; Suffocation - Unintentional; Suffocation - Self-Inflicted; Poisoning - Self-Inflicted; Other Transport - Unintentional; Other Specified/Classifiable - Assault; Fire/Burn - Undetermined; Drowning/Submersion - Unintentional	1	3
4 5			4 5
TOTAL	-	15	тот

Leading Causes of Injury Hospitalization 2019 to 2023 ROCKINGHAM				
Rank	Cause	#		
1 2	Poisoning - Self-Inflicted Poisoning - Unintentional	22 19		
3	18			
4 5	MVT - Unintentional Unspecified - Unintentional	16 13		
TOTAL 108				

	Looding Course of Injury ED Visit	_
	Leading Causes of Injury ED Visit 2019 to 2023	S
	ROCKINGHAM	
Rank	Cause	#
Italik	Guuse	
1	Fall - Unintentional	2,287
2	No Mechanism or Intent Recorded	1,315
3	Struck By/Against - Unintentional	1,063
1	Unenscified Unintentional	845
4 5	Unspecified - Unintentional MVT - Unintentional	684
3	WW 1 - Offiliteritional	004
TOTAL		8,619
IOIAL	-	0,019
4		



^{* &}lt;5, data suppressed. NOTE: Injury categories with the same count are listed together within the same rank position. Injury categories are not mutually exclusive in hospital discharge and ED data and do not sum to the total number of injuries. 'TOTAL' includes all injuries (top 5 and others not listed). Data limited to NC residents.

Source: NC State Center of Health Statistics, Death Certificate and Hospital Discharge Data; NC DETECT Analysis by the Epidemiology, Surveillance, and Informatics Unit

Leading Causes of Injury Death 2019 to 2023 ROWAN				
Rank	Cause	#		
1	Firearm - Assault	6		
2	MVT - Unintentional	6 5		
3	Suffocation - Undetermined	4		
3	Sunocation - Ondetermined	4		
4	Suffocation - Unintentional; Firearm -	3		
	Unintentional			
5	Suffocation - Self-Inflicted;	2		
	Natural/Environmental -			
	Unintentional			
	2			
TOTAL		30		

Leading Causes of Injury Hospitalization 2019 to 2023 ROWAN				
Rank	Cause	#		
1 2 3 4 5	MVT - Unintentional Poisoning - Self-Inflicted Other Specified/Classifiable - Assault Fall - Unintentional Poisoning - Unintentional	34 33 30 27 26		
TOTAL	-	200		

	Leading Causes of Injury ED Visit 2019 to 2023 ROWAN	S
Rank	Cause	#
1 2 3	No Mechanism or Intent Recorded Fall - Unintentional MVT - Unintentional Struck By/Against - Unintentional	4,653 2,051 1,072 759
5	Natural/Environmental - Unintentional	644
TOTAL		11,656

Leading Causes of Injury Death 2019 to 2023 RUTHERFORD				
Rank	Cause	#		
1 2	MVT - Unintentional Suffocation - Unintentional; Poisoning - Unintentional; Fire/Burn -	4 2		
3	Unintentional Unspecified - Undetermined; Drowning/Submersion - Unintentional	1		
4				
5				
TOTAL	-	12		

Leading Causes of Injury Hospitalization 2019 to 2023 RUTHERFORD				
Rank	Cause	#		
1 2	Fall - Unintentional Unspecified - Unintentional	15 12		
3	Poisoning - Self-Inflicted	11		
4	Poisoning - Unintentional; MVT -	9		
5	Other Specified/Classifiable - Unintentional; Motor Vehicle- Nontraffic - Unintentional	7		
TOTAL	-	77		

	Leading Causes of Injury ED Visits 2019 to 2023 RUTHERFORD	S
Rank	Cause	#
1 2	Fall - Unintentional Struck By/Against - Unintentional	2,251 1,089
3	No Mechanism or Intent Recorded	794
4	Unspecified - Unintentional	649
5	Overexertion - Unintentional	641
TOTAL		8,073



^{* &}lt;5, data suppressed. NOTE: Injury categories with the same count are listed together within the same rank position. Injury categories are not mutually exclusive in hospital discharge and ED data and do not sum to the total number of injuries. 'TOTAL' includes all injuries (top 5 and others not listed). Data limited to NC residents.

Source: NC State Center of Health Statistics, Death Certificate and Hospital Discharge Data; NC DETECT Analysis by the Epidemiology, Surveillance, and Informatics Unit

				7				
	Leading Causes of Injury Death 2019 to 2023 SAMPSON	2019 to 2023		eading Causes of Injury Hospitalization 2019 to 2023 SAMPSON		Leading Causes of Injury ED 2019 to 2023 SAMPSON		is
Rank	Cause	#	Rank	Cause	#	Rank	Cause	
1	MVT - Unintentional	12	1	MVT - Unintentional	24	1	Fall - Unintentional	1
2	Other Specified/Classifiable - Assault; Firearm - Assault; Fire/Burn - Unintentional	2	2	Fall - Unintentional	17	2	No Mechanism or Intent Recorded	1
3	Suffocation - Unintentional; Firearm - Unintentional; Firearm - Self- Inflicted; Drowning/Submersion - Unintentional	1	3	Poisoning - Unintentional	16	3	Unspecified - Unintentional	1
4			4	Fire/Burn - Unintentional	14	4	Struck By/Against - Unintentional	
5			5	Unspecified - Unintentional; Other Specified/Classifiable - Assault	13	5	MVT - Unintentional	
TOTAL	-	22	тота	L	117	тота	L	7



#

1,589 1,515

1,086

684

645

7,351

Leading Causes of Injury Death 2019 to 2023 SCOTLAND			
Rank	Cause	#	
4	F: A II		
1	Firearm - Assault	5	
2	MVT - Unintentional; Drowning/Submersion - Unintentional	2	
3	Natural/Environmental - Unintentional	1	
4			
5			
TOTAL		10	

Ages 0 to 17, 2019-2023					
Le	Leading Causes of Injury Hospitalization				
	2019 to 2023				
	SCOTLAND				
Rank	Cause	#			
1	Fire/Burn - Unintentional	23			
2	MVT - Unintentional	15			
3	Other Specified/Classifiable -	14			
	Assault				
4	Fall - Unintentional	9			
5	Unspecified - Unintentional	7			
	•				
TOTAL	OTAL 82				

Leading Causes of Injury ED Visits 2019 to 2023 SCOTLAND					
Rank	Cause	#			
1 2	No Mechanism or Intent Recorded MVT - Unintentional	2,885 481			
3	Fall - Unintentional	327			
4	Natural/Environmental - Unintentional	245			
5	Other Specified/Classifiable - Unintentional	166			
TOTAL	•	4,468			

	Leading Causes of Injury Death 2019 to 2023 STANLY			
Rank	Cause	#		
1	MVT - Unintentional	3		
2	Suffocation - Unintentional; Drowning/Submersion - Unintentional	2		
3	Other Land Transport - Unintentional; Firearm - Self- Inflicted	1		
4				
5				
TOTAL	-	9		

Leading Causes of Injury Hospitalization 2019 to 2023 STANLY			
Rank	Cause	#	
1 2	MVT - Unintentional Fall - Unintentional	25 16	
3	Poisoning - Self-Inflicted	15	
4	Other Specified/Classifiable -	9	
5	Unspecified - Unintentional; Poisoning - Unintentional	5	
TOTAL	-	86	

Leading Causes of Injury ED Visits 2019 to 2023 STANLY					
Rank	Cause	#			
1 2	Fall - Unintentional No Mechanism or Intent Recorded	1,833 1,217			
3	Struck By/Against - Unintentional	863			
4	Unspecified - Unintentional	556			
5	MVT - Unintentional	527			
TOTAL		6,650			



^{* &}lt;5, data suppressed. NOTE: Injury categories with the same count are listed together within the same rank position. Injury categories are not mutually exclusive in hospital discharge and ED data and do not sum to the total number of injuries. 'TOTAL' includes all injuries (top 5 and others not listed). Data limited to NC residents.

Source: NC State Center of Health Statistics, Death Certificate and Hospital Discharge Data; NC DETECT Analysis by the Epidemiology, Surveillance, and Informatics Unit

Leading Causes of Injury Death 2019 to 2023 STOKES				
Rank	Cause	#		
1 2 3 4	Suffocation - Unintentional; Suffocation - Self-Inflicted; Poisoning - Unintentional; MVT - Unintentional; Firearm - Unintentional; Firearm - Self- Inflicted	1		
5				
TOTAL	-	6		

Le	Leading Causes of Injury Hospitalization 2019 to 2023 STOKES				
Rank	Cause	#			
1	MVT - Unintentional	15			
2	Poisoning - Self-Inflicted Other Specified/Classifiable - Assault	13 12			
4 5	Fall - Unintentional Poisoning - Unintentional	10 9			
TOTAL	TOTAL 71				

	Leading Causes of Injury ED Visit 2019 to 2023 STOKES	S		
Rank	Cause	#		
1	No Mechanism or Intent Recorded	947		
2 3	Fall - Unintentional Unspecified - Unintentional	662 298		
4 5	Struck By/Against - Unintentional MVT - Unintentional	258 210		
TOTAL	TOTAL 2,967			



^{* &}lt;5, data suppressed. NOTE: Injury categories with the same count are listed together within the same rank position. Injury categories are not mutually exclusive in hospital discharge and ED data and do not sum to the total number of injuries. 'TOTAL' includes all injuries (top 5 and others not listed). Data limited to NC residents.

Source: NC State Center of Health Statistics, Death Certificate and Hospital Discharge Data; NC DETECT Analysis by the Epidemiology, Surveillance, and Informatics Unit

				Ages 0 to 11, 2010-2020		
	Leading Causes of Injury Death 2019 to 2023 SURRY		L	eading Causes of Injury Hospitalizat 2019 to 2023 SURRY	tion	
Rank	Cause	#	Rank	Cause	#	R
1 2	MVT - Unintentional Suffocation - Unintentional; Struck By/Against - Unintentional; Poisoning - Unintentional; Other Specified/Classifiable - Assault; Other Land Transport - Unintentional; Firearm - Self- Inflicted; Fire/Burn - Unintentional	2	1 2	MVT - Unintentional Fall - Unintentional	27 22	
3	·····		3	Other Specified/Classifiable - Assault	16	
4			4	Unspecified - Unintentional; Poisoning - Unintentional; Poisoning - Self-Inflicted	14	
5			5	Motor Vehicle-Nontraffic - Unintentional	12	
ΓΟΤΑL	-	9	ТОТА	L	136	тс

	Leading Causes of Injury ED Visit 2019 to 2023 SURRY	S
Rank	Cause	#
1 2	Fall - Unintentional Unspecified - Unintentional	2,245 1,077
3	No Mechanism or Intent Recorded	1,010
4	Struck By/Against - Unintentional	907
5	MVT - Unintentional	492
TOTAL		7,926



^{* &}lt;5, data suppressed. NOTE: Injury categories with the same count are listed together within the same rank position. Injury categories are not mutually exclusive in hospital discharge and ED data and do not sum to the total number of injuries. 'TOTAL' includes all injuries (top 5 and others not listed). Data limited to NC residents.

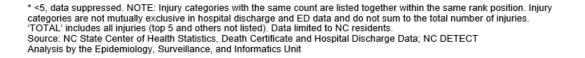
Source: NC State Center of Health Statistics, Death Certificate and Hospital Discharge Data; NC DETECT Analysis by the Epidemiology, Surveillance, and Informatics Unit

Leading Causes of Injury Death 2019 to 2023 SWAIN			L	eading Causes of Injury Hospitaliz 2019 to 2023 SWAIN	ation		Leading Causes of Injury ED Visi 2019 to 2023 SWAIN	ts
Rank	Cause	#	Rank	Cause	#	Rank	Cause	#
1	Unspecified - Assault; Suffocation - Unintentional; Suffocation - Self- Inflicted; Poisoning - Undetermined; Poisoning - Self-Inflicted; Poisoning - Assault; MVT - Unintentional; Fire/Burn - Unintentional	1	1	Fall - Unintentional	12	1	Fall - Unintentional	503
2			2	MVT - Unintentional	8	2	Unspecified - Unintentional	381
3			3	Poisoning - Unintentional; Other Specified/Classifiable - Assault	5	3	Struck By/Against - Unintentional	253
4			4	Other Specified/Classifiable - Unintentional	4	4	Natural/Environmental - Unintentional	145
5			5	Unspecified - Unintentional	3	5	Other Specified/Classifiable - Unintentional	136
TOTAL	<u></u>	8	TOTAI	-	42	ТОТА	L	1,839

Leading Causes of Injury Death 2019 to 2023 TRANSYLVANIA					
Rank	Cause	#			
1 2 3 4 5	Suffocation - Self-Inflicted Firearm - Self-Inflicted	2			
TOTAL	TOTAL 3				

Leading Causes of Injury Hospitalization 2019 to 2023 TRANSYLVANIA					
Rank	Rank Cause #				
1	Fall - Unintentional	10			
2	Poisoning - Self-Inflicted	8			
3	Poisoning - Unintentional	6			
4	MVT - Unintentional	4			
5	Struck By/Against - Unintentional	3			
TOTAL	TOTAL 37				

Leading Causes of Injury ED Visits 2019 to 2023 TRANSYLVANIA				
Rank	Cause	#		
1	Fall - Unintentional	1,123		
2	Struck By/Against - Unintentional	646		
3	Unspecified - Unintentional	328		
4	MVT - Unintentional	236		
5	Cut/Pierce - Unintentional	231		
TOTAL		3,567		





	Leading Causes of Injury Death	
	TYRRELL	
Rank	Cause	#
1 2		0
3 4 5		0 0 0
TOTAL		0

Leading Causes of Injury Hospitalization 2019 to 2023 TYRRELL			
Rank	Cause	#	
1	Poisoning - Unintentional	*	
2	Unspecified - Unintentional; Struck	*	
	By/Against - Unintentional; Other		
	Specified/Classifiable - Unintentional; Fall - Unintentional		
3	Offiniteritional, Fail - Offiniteritional		
4			
5			
TOTAL	TOTAL		

Leading Causes of Injury ED Visits 2019 to 2023 TYRRELL				
Rank	Cause	#		
1	Fall - Unintentional	88		
2	Unspecified - Unintentional	66		
3	No Mechanism or Intent Recorded	59		
4	Struck By/Against - Unintentional	38		
5	Natural/Environmental -	23		
	Unintentional	-		
TOTAL		352		



^{* &}lt;5, data suppressed. NOTE: Injury categories with the same count are listed together within the same rank position. Injury categories are not mutually exclusive in hospital discharge and ED data and do not sum to the total number of injuries. 'TOTAL' includes all injuries (top 5 and others not listed). Data limited to NC residents.

Source: NC State Center of Health Statistics, Death Certificate and Hospital Discharge Data; NC DETECT Analysis by the Epidemiology, Surveillance, and Informatics Unit

Leading Causes of Injury Death 2019 to 2023 UNION		2019 to 2023 2019 to 2023		Leading Causes of Injury ED Visits 2019 to 2023 UNION				
Rank	Cause	#	Rank	Cause	#	Rank	Cause	#
1 2	MVT - Unintentional Firearm - Assault	12 5	1 2	Poisoning - Self-Inflicted MVT - Unintentional; Fall - Unintentional	64 58	1 2	No Mechanism or Intent Recorded Fall - Unintentional	5,598 4,220
3 4	Suffocation - Self-Inflicted Suffocation - Unintentional; Firearm - Self-Inflicted	3 2	3 4	Poisoning - Unintentional Unspecified - Unintentional	34 27	3 4	Struck By/Against - Unintentional MVT - Unintentional	1,811 1,810
5	Suffocation - Undetermined; Poisoning - Unintentional; Pedestrian Other - Unintentional; Other Specified/Classifiable - Self-Inflicted; Other Specified/Classifiable - Assault; Other Land Transport - Unintentional; Machinery - Unintentional; Drowning/Submersion - Unintentional; Cut/Pierce - Assault	1	5	Other Specified/Classifiable - Assault	21	5	Unspecified - Unintentional	1,130
TOTAL	-	33	тотаі	-	331	TOTAI	-	19,006



^{* &}lt;5, data suppressed. NOTE: Injury categories with the same count are listed together within the same rank position. Injury categories are not mutually exclusive in hospital discharge and ED data and do not sum to the total number of injuries. 'TOTAL' includes all injuries (top 5 and others not listed). Data limited to NC residents. Source: NC State Center of Health Statistics, Death Certificate and Hospital Discharge Data; NC DETECT Analysis by the Epidemiology, Surveillance, and Informatics Unit</p>

Leading Causes of Injury Death 2019 to 2023 VANCE			Leading Causes of Injury Hospitalization 2019 to 2023 VANCE			Leading Causes of Injury ED Visits 2019 to 2023 VANCE		
Rank	Cause	#	Rank	Cause	#	Rank	Cause	#
1	MVT - Unintentional	8	1	MVT - Unintentional; Fire/Burn - Unintentional	25	1	No Mechanism or Intent Recorded	1,786
2	Firearm - Assault	5	2	Unspecified - Unintentional	11	2	Fall - Unintentional	728
3	Unspecified - Assault; Suffocation - Unintentional; Suffocation - Undetermined; Poisoning - Unintentional; Other Specified/NEC - Unintentional; Firearm - Self- Inflicted; Drowning/Submersion - Unintentional	1	3	Other Specified/Classifiable - Unintentional; Other Specified/Classifiable - Assault; Fall - Unintentional	10	3	MVT - Unintentional	433
4 5			4 5	Firearm - Unintentional Poisoning - Self-Inflicted	9 7	4 5	Struck By/Against - Unintentional Unspecified - Unintentional	381 336
TOTAI	L	20	TOTAL	_	113	тота	L	4,860

	Leading Causes of Injury Death 2019 to 2023 WAKE	
Rank	Cause	#
1 2 3 4	MVT - Unintentional Firearm - Assault Suffocation - Self-Inflicted Poisoning - Unintentional	29 20 12 11
5	Drowning/Submersion - Unintentional	10
TOTAL	-	123

Le	Leading Causes of Injury Hospitalization 2019 to 2023			
	WAKE			
Rank	Cause	#		
1	Fall - Unintentional	346		
2	Poisoning - Self-Inflicted	212		
3	Fire/Burn - Unintentional	211		
4	MVT - Unintentional	176		
5	Poisoning - Unintentional	140		
TOTAL	•	1,455		

Leading Causes of Injury ED Visits 2019 to 2023 WAKE				
Rank	Cause	#		
1	No Mechanism or Intent Recorded	41,211		
2	MVT - Unintentional	6,891		
3	Fall - Unintentional	6,332		
4	Other Specified/Classifiable -	3,395		
	Unintentional			
5	Natural/Environmental -	2,991		
	Unintentional			
TOTAL		67,200		

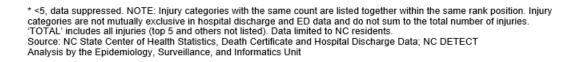


^{* &}lt;5, data suppressed. NOTE: Injury categories with the same count are listed together within the same rank position. Injury categories are not mutually exclusive in hospital discharge and ED data and do not sum to the total number of injuries. 'TOTAL' includes all injuries (top 5 and others not listed). Data limited to NC residents. Source: NC State Center of Health Statistics, Death Certificate and Hospital Discharge Data; NC DETECT Analysis by the Epidemiology, Surveillance, and Informatics Unit</p>

	Leading Causes of Injury Death 2019 to 2023 WARREN	
Rank	Cause	#
1 2 3	Suffocation - Undetermined; MVT - Unintentional; Firearm - Assault	1
4 5		
TOTAL		3

Leading Causes of Injury Hospitalization 2019 to 2023 WARREN			
Rank	Cause	#	
1	MVT - Unintentional	6	
2	Fall - Unintentional	4	
3	Other Specified/Classifiable - Assault; Fire/Burn - Unintentional	3	
4	Poisoning - Self-Inflicted	2	
5	Unspecified - Unintentional; Suffocation - Unintentional; Struck By/Against - Assault; Poisoning - Undetermined; Other Land Transport - Unintentional; Motor Vehicle-Nontraffic - Unintentional; Machinery - Unintentional; Firearm - Unintentional; Firearm - Self- Inflicted; Cut/Pierce - Unintentional; Cut/Pierce - Assault	1	
TOTAL	-	23	

	Leading Causes of Injury ED Visits 2019 to 2023 WARREN			
Rank	Cause	#		
1	No Mechanism or Intent Recorded	426		
2	Fall - Unintentional	173		
3	MVT - Unintentional	107		
4 5	Struck By/Against - Unintentional Unspecified - Unintentional	83 71		
TOTAL	_	1,111		





	Leading Causes of Injury Death	
	WASHINGTON	
Rank	Cause	#
1		0
2		0
3		0
4		0
4 5		0
TOTAL		0
TOTAL		0

Leading Causes of Injury Hospitalization 2019 to 2023 WASHINGTON			
Rank	Cause	#	
1 2	Unspecified - Unintentional Other Specified/Classifiable - Assault; MVT - Unintentional; Motor Vehicle-Nontraffic - Unintentional; Fall - Unintentional; Cut/Pierce - Unintentional	3 2	
3	Struck By/Against - Unintentional; Poisoning - Unintentional; Other Specified/Classifiable - Unintentional; No Mechanism or Intent Recorded; Firearm - Assault; Fire/Burn - Unintentional	1	
4 5			
TOTAL	-	16	

	Leading Causes of Injury ED Visits 2019 to 2023 WASHINGTON	S
Rank	Cause	#
1 2	Fall - Unintentional No Mechanism or Intent Recorded	180 142
3	Unspecified - Unintentional	141
4 5	Struck By/Against - Unintentional Natural/Environmental - Unintentional; MVT - Unintentional	81 57
TOTAL	-	789



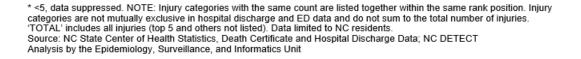
^{* &}lt;5, data suppressed. NOTE: Injury categories with the same count are listed together within the same rank position. Injury categories are not mutually exclusive in hospital discharge and ED data and do not sum to the total number of injuries. 'TOTAL' includes all injuries (top 5 and others not listed). Data limited to NC residents.

Source: NC State Center of Health Statistics, Death Certificate and Hospital Discharge Data; NC DETECT Analysis by the Epidemiology, Surveillance, and Informatics Unit

	Leading Causes of Injury Death 2019 to 2023 WATAUGA	
Rank	Cause	#
1	Other Land Transport - Unintentional; MVT - Unintentional	2
2	Suffocation - Unintentional; Firearm - Self-Inflicted	1
3		
4		
5		
TOTAL	-	6

Le	eading Causes of Injury Hospitaliza 2019 to 2023 WATAUGA	tion
Rank	Cause	#
1	Fall - Unintentional	9
2	Motor Vehicle-Nontraffic - Unintentional	6
3	Unspecified - Unintentional	4
4	Other Specified/Classifiable - Unintentional; MVT - Unintentional	3
5	Poisoning - Self-Inflicted; Other Specified/Classifiable - Assault; Cut/Pierce - Unintentional	2
TOTAL	-	32

	Leading Causes of Injury ED Visit 2019 to 2023 WATAUGA	S
Rank	Cause	#
1	Fall - Unintentional	729
2	Struck By/Against - Unintentional	291
3 4	Unspecified - Unintentional No Mechanism or Intent Recorded	248 171
5	Other Specified/Classifiable - Unintentional	150
TOTAL		2,231





Leading Causes of Injury Death 2019 to 2023 WAYNE			L	eading Causes of Injury Hospita 2019 to 2023 WAYNE	llization		Leading Causes of Injury ED Visit 2019 to 2023 WAYNE	S
Rank	Cause	#	Rank	Cause	#	Rank	Cause	#
1	MVT - Unintentional	11	1	MVT - Unintentional	51	1	No Mechanism or Intent Recorded	4,416
3	Firearm - Assault Unspecified - Assault; Drowning/Submersion - Unintentional	3	3	Fall - Unintentional Poisoning - Self-Inflicted	40 28	3	Fall - Unintentional MVT - Unintentional	1,729 1,390
4	Suffocation - Self-Inflicted; Poisoning - Self-Inflicted; Fall - Unintentional	2	4	Fire/Burn - Unintentional	23	4	Unspecified - Unintentional	813
5	Poisoning - Unintentional; Other Land Transport - Unintentional; Fire/Burn - Unintentional; Cut/Pierce - Unintentional	1	5	Unspecified - Unintentional	20	5	Natural/Environmental - Unintentional	607
TOTA	L	34	ТОТАІ	L	232	тота	L	11,136

	Leading Causes of Injury Death 2019 to 2023 WILKES		
Rank	Cause	#	
1 2 3 4 5	MVT - Unintentional Firearm - Assault Unspecified - Unintentional; Suffocation - Unintentional; Struck By/Against - Unintentional; Fire/Burn - Unintentional	4 2 1	
TOTAL	-	10	

Le	eading Causes of Injury Hospitalization 2019 to 2023 WILKES	on
Rank	Cause	#
1 2 3	Poisoning - Self-Inflicted MVT - Unintentional Other Specified/Classifiable - Assault	23 20 15
4 5 TOTAL	Fall - Unintentional Unspecified - Unintentional	12 11 106

	Leading Causes of Injury ED Visit 2019 to 2023 WILKES	S
Rank	Cause	#
1	Fall - Unintentional	2,026
2	No Mechanism or Intent Recorded	1,293
3	Unspecified - Unintentional	898
4	Struck By/Against - Unintentional	878
5	MVT - Unintentional	604
TOTAL		7,290



^{* &}lt;5, data suppressed. NOTE: Injury categories with the same count are listed together within the same rank position. Injury categories are not mutually exclusive in hospital discharge and ED data and do not sum to the total number of injuries. 'TOTAL' includes all injuries (top 5 and others not listed). Data limited to NC residents. Source: NC State Center of Health Statistics, Death Certificate and Hospital Discharge Data; NC DETECT Analysis by the Epidemiology, Surveillance, and Informatics Unit</p>

	Leading Causes of Injury Death 2019 to 2023 WILSON	
Rank	Cause	#
1	Poisoning - Unintentional; Firearm -	3
	Self-Inflicted; Firearm - Assault	
2	Drowning/Submersion - Unintentional	2
3	Suffocation - Unintentional;	1
	Cut/Pierce - Assault	
4		
5		
TOTAL	-	13

Le	eading Causes of Injury Hospitaliza 2019 to 2023 WILSON	tion
Rank	Cause	#
1	MVT - Unintentional	30
2	Fire/Burn - Unintentional; Fall -	20
3	Poisoning - Self-Inflicted	13
4 5	Poisoning - Unintentional Unspecified - Unintentional; Other Specified/Classifiable - Assault	11 10
TOTAL	-	146

	Leading Causes of Injury ED Visit 2019 to 2023 WILSON	S
Rank	Cause	#
1	Fall - Unintentional	1,556
2	Unspecified - Unintentional	1,174
3	No Mechanism or Intent Recorded	1,150
4 5	MVT - Unintentional Struck By/Against - Unintentional	927 633
TOTAL		7,363




^{* &}lt;5, data suppressed. NOTE: Injury categories with the same count are listed together within the same rank position. Injury categories are not mutually exclusive in hospital discharge and ED data and do not sum to the total number of injuries. 'TOTAL' includes all injuries (top 5 and others not listed). Data limited to NC residents. Source: NC State Center of Health Statistics, Death Certificate and Hospital Discharge Data; NC DETECT Analysis by the Epidemiology, Surveillance, and Informatics Unit</p>

	Leading Causes of Injury Death 2019 to 2023 YADKIN	
Rank	Cause	#
1 2	MVT - Unintentional Poisoning - Unintentional	3 2
3	Firearm - Self-Inflicted; Firearm - Assault	1
5		
TOTAL		7

Leading Causes of Injury Hospitalization 2019 to 2023 YADKIN			
Rank	Cause	#	
1	MVT - Unintentional	9	
2	Unspecified - Unintentional; Poisoning - Self-Inflicted; Other Specified/Classifiable - Unintentional; Fall - Unintentional	6	
3	Poisoning - Unintentional; Other Specified/Classifiable - Assault	5	
4	Motor Vehicle-Nontraffic - Unintentional	4	
5	Other Land Transport - Unintentional; Natural/Environmental - Unintentional; Firearm - Unintentional; Fire/Burn - Unintentional	2	
TOTAL		50	

Leading Causes of Injury ED Visits 2019 to 2023 YADKIN			
Rank	Cause	#	
1 2	Fall - Unintentional No Mechanism or Intent Recorded	919 423	
3	Struck By/Against - Unintentional	414	
4	Unspecified - Unintentional	401	
5	MVT - Unintentional	280	
TOTAL 3,213		3,213	





Leading Causes of Injury Death 2019 to 2023 YANCEY		
Rank	Cause	#
1	Suffocation - Self-Inflicted; MVT - Unintentional	1
2 3		
3		
4		
5		
TOTAL		2

Leading Causes of Injury Hospitalization 2019 to 2023 YANCEY			
Rank	Cause	#	
1	Poisoning - Self-Inflicted; Fall - Unintentional	5	
2	MVT - Unintentional	4	
3	Unspecified - Unintentional; Poisoning - Unintentional; Motor Vehicle-Nontraffic - Unintentional	2	
4	Struck By/Against - Unintentional; Pedal Cyclist Other - Unintentional; Other Specified/Classifiable - Unintentional; Fire/Burn - Unintentional; Cut/Pierce - Self- Inflicted	1	
5			
TOTAL		20	

Leading Causes of Injury ED Visits 2019 to 2023 YANCEY			
Rank	Cause	#	
1	Fall - Unintentional	625	
2	Struck By/Against - Unintentional Unspecified - Unintentional	230 139	
4	MVT - Unintentional	127	
5	Natural/Environmental - Unintentional	107	
TOTAL		1,637	

