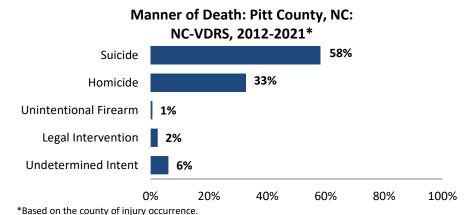
## NC Violent Death Reporting System

## **VIOLENT DEATH IN NORTH CAROLINA:** PITT COUNTY INCIDENTS, 2012-2021

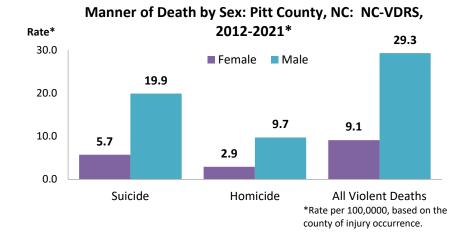
The North Carolina Violent Death Reporting System (NC-VDRS) is a CDC-funded statewide surveillance system that collects detailed information on violent deaths that occur in North Carolina, including homicide, suicide, unintentional firearm deaths, legal intervention, and deaths of undetermined intent. NC-VDRS triangulates information from death certificates, medical examiner reports, and law enforcement reports to understand and aid in the prevention of violent deaths. Data reported in this document are based on the county where the death occurred rather than county of residence. For more information, please visit https://www.injuryfreenc.ncdhhs.gov/About/ncVDRS.htm.

<sup>1</sup>The occurrent ratio is used instead of the rate. This statistic is derived from the total number of violent deaths resulting from injuries in a specified geographic region divided by the number of residents in the region.

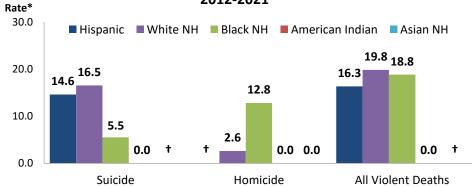


- For the years 2012-2021, there were 327 violent deaths from injuries sustained in Pitt County. Of these 327 deaths, 323 were NC residents (98.8%) and 295 were Pitt County residents (90.2%).
- There were 190 suicides (58.1%), 107 homicides (32.7%), two unintentional firearm deaths (0.6%), eight deaths from legal intervention (2.4%), and 20 deaths of undetermined intent (6.1%).

• In Pitt County, the suicide ratio was 3.5 times higher in males than in females, and the homicide ratio was 3.3 times higher in males than in females.

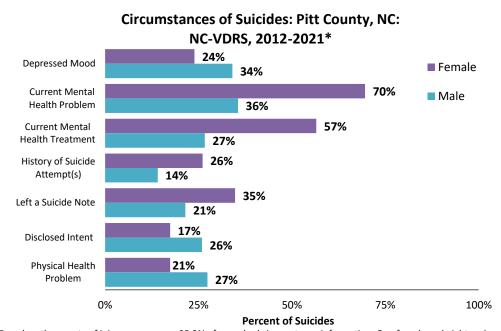


## Manner of Death by Race/Ethnicity: Pitt County, NC: NC-VDRS, 2012-2021\*



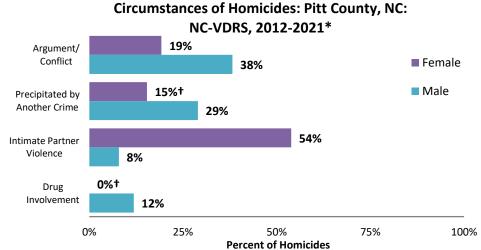
- The suicide rate was highest for non-Hispanic (NH) white victims (16.5 suicides per 100,000 population) followed by Hispanic victims (14.6 per 100,000).
- In contrast, the homicide rate was highest among NH Black victims (12.8 per 100,000 population) followed by NH white victims (2.6 per 100,000).

- Suicides and homicides displayed dissimilar age patterns. Homicide rates peaked among those aged 25-34 with 10.8 homicides per 100,000, while suicide rates peaked among those aged 45-54 with 20.1 suicides per 100,000.
- More than two thirds of homicides (70.1%) and over half of suicides (62.6%) involved firearms.
- Suspicion of intoxication was reported in 10.3% of homicides and 22.1% of suicides.
- For homicide incidents where one or more suspects were identified, the relationship of the victim to the suspect was known (current or former spouse/boyfriend/girlfriend, family, friend or acquaintance) more frequently for female (81.5%) than for male (58.8%) victims.



<sup>\*</sup>Based on the county of injury occurrence, 95.3% of cases had circumstance information. One female and eight males were missing circumstance information.

- Thirty-four percent (34.1%) of male and 23.9% of female Pitt County suicide victims with circumstance information were characterized as being currently depressed when they died by suicide.
- Seventy percent (69.6%) of female and 35.6% of male suicide victims were characterized as having a current mental health problem.
- Females (26.1%) were more likely to have attempted suicide in the past as compared to males (14.1%).



\*Based on the county of injury occurrence, 95.3% of cases had circumstance information. One female and four males were missing circumstance information.

† There were fewer than 5 deaths

- Arguments or conflicts were more likely to be a contributing factor for male homicides (38.2%) than for female homicides (19.2%).
- Fifteen percent (15.4%) of female homicides and 29.0% of male homicides were precipitated by another crime such as robbery, burglary, or drug trafficking.
- Intimate partner violence was a contributing factor in 53.9% of female homicides, but only 7.9% of male homicides.

The North Carolina Violent Death Reporting System is supported by Cooperative Agreement 5 NU17CE924955-02-00 from the Centers for Disease Control and Prevention (CDC).





NC Division of Public Health / www.publichealth.nc.gov / Injury Epidemiology & Surveillance Unit/ 919-707-5425 Violent Death Reporting System / 919-707-5432 State of North Carolina / Department of Health and Human Services / www.ncdhhs.gov

NCDHHS is an equal opportunity employer and provider. 2021 FINAL DATA 8/14/2023

Please see the NC-VDRS 2021 Annual Report for additional data and technical information.